# PHILIPPINE BIDDING DOCUMENTS

# Various Infrastructure Projects

2022-SIDA-11

for

Sugar Regulatory Administration

November 14, 2022

# **Preface**

These Philippine Bidding Documents (PBDs) for the procurement of Infrastructure Projects (hereinafter referred to also as the "Works") through Competitive Bidding have been prepared by the Government of the Philippines for use by all branches, agencies, departments, bureaus, offices, or instrumentalities of the government, including government-owned and/or -controlled corporations, government financial institutions, state universities and colleges, local government units, and autonomous regional government. The procedures and practices presented in this document have been developed through broad experience, and are for mandatory use in projects that are financed in whole or in part by the Government of the Philippines or any foreign government/foreign or international financing institution in accordance with the provisions of the 2016 revised Implementing Rules and Regulations (IRR) of Republic Act (RA) No. 9184.

The PBDs are intended as a model for admeasurements (unit prices or unit rates in a bill of quantities) types of contract, which are the most common in Works contracting.

The Bidding Documents shall clearly and adequately define, among others: (i) the objectives, scope, and expected outputs and/or results of the proposed contract; (ii) the eligibility requirements of Bidders; (iii) the expected contract duration; and (iv)the obligations, duties, and/or functions of the winning Bidder.

Care should be taken to check the relevance of the provisions of the PBDs against the requirements of the specific Works to be procured. If duplication of a subject is inevitable in other sections of the document prepared by the Procuring Entity, care must be exercised to avoid contradictions between clauses dealing with the same matter.

Moreover, each section is prepared with notes intended only as information for the Procuring Entity or the person drafting the Bidding Documents. They shall not be included in the final documents. The following general directions should be observed when using the documents:

- a. All the documents listed in the Table of Contents are normally required for the procurement of Infrastructure Projects. However, they should be adapted as necessary to the circumstances of the particular Project.
- b. Specific details, such as the "name of the Procuring Entity" and "address for bid submission," should be furnished in the Instructions to Bidders, Bid Data Sheet, and Special Conditions of Contract. The final documents should contain neither blank spaces nor options.
- c. This Preface and the footnotes or notes in italics included in the Invitation to Bid, BDS, General Conditions of Contract, Special Conditions of Contract, Specifications, Drawings, and Bill of Quantities are not part of the text of the final document, although they contain instructions that the Procuring Entity should strictly follow.
- d. The cover should be modified as required to identify the Bidding Documents as to the names of the Project, Contract, and Procuring Entity, in addition to date of issue.

- e. Modifications for specific Procurement Project details should be provided in the Special Conditions of Contract as amendments to the Conditions of Contract. For easy completion, whenever reference has to be made to specific clauses in the Bid Data Sheet or Special Conditions of Contract, these terms shall be printed in bold typeface on Sections I (Instructions to Bidders) and III (General Conditions of Contract), respectively.
- f. For guidelines on the use of Bidding Forms and the procurement of Foreign-Assisted Projects, these will be covered by a separate issuance of the Government Procurement Policy Board.

# TABLE OF CONTENTS

G	lossar	y of Terms, Abbreviations, and Acronyms	5
Se	ction	I. Invitation to Bid	8
Se	ction	II. Instructions to Bidders	11
	1.	Scope of Bid	12
	2.	Funding Information	12
	3.	Bidding Requirements	12
	4.	Corrupt, Fraudulent, Collusive, Coercive, and Obstructive Practices	12
	5.	Eligible Bidders	13
	6.	Origin of Associated Goods	13
	7.	Subcontracts	13
	8.	Pre-Bid Conference	13
	9.	Clarification and Amendment of Bidding Documents	14
	10.	Documents Comprising the Bid: Eligibility and Technical Components	14
	11.	Documents Comprising the Bid: Financial Component	14
	12.	Alternative Bids	15
	13.	Bid Prices	15
	14.	Bid and Payment Currencies	15
	15.	Bid Security	15
	16.	Sealing and Marking of Bids	15
	17.	Deadline for Submission of Bids	16
	18.	Opening and Preliminary Examination of Bids	16
	19.	Detailed Evaluation and Comparison of Bids	16
	20.	Post Qualification	16
	21.	Signing of the Contract	17
Se	ction	III. Bid Data Sheet	18
Se	ction	IV. General Conditions of Contract	21
	1.	Scope of Contract	
	2.	Sectional Completion of Works	22
	3.	Possession of Site	
	4.	The Contractor's Obligations	
	5.	Performance Security	
	6.	Site Investigation Reports	23

	IX. Checklist of Technical and Financial Documents	
Section	VIII. Bill of Quantities	77
Section	VII. Drawings	38
Section	VI. Specifications	28
Section	V. Special Conditions of Contract	26
15.	Operating and Maintenance Manuals	24
14.	Progress Payments	24
13.	Advance Payment	24
12.	Instructions, Inspections and Audits	24
11.	Program of Work	24
10.	Dayworks	24
9.	Termination for Other Causes	23
8.	Liability of the Contractor	23
7.	Warranty	23

# Glossary of Terms, Abbreviations, and Acronyms

**ABC** – Approved Budget for the Contract.

**ARCC** – Allowable Range of Contract Cost.

**BAC** – Bids and Awards Committee.

**Bid** – A signed offer or proposal to undertake a contract submitted by a bidder in response to and in consonance with the requirements of the bidding documents. Also referred to as *Proposal* and *Tender*. (2016 revised IRR, Section 5[c])

**Bidder** – Refers to a contractor, manufacturer, supplier, distributor and/or consultant who submits a bid in response to the requirements of the Bidding Documents. (2016 revised IRR, Section 5[d])

**Bidding Documents** – The documents issued by the Procuring Entity as the bases for bids, furnishing all information necessary for a prospective bidder to prepare a bid for the Goods, Infrastructure Projects, and/or Consulting Services required by the Procuring Entity. (2016 revised IRR, Section 5[e])

**BIR** – Bureau of Internal Revenue.

**BSP** – Bangko Sentral ng Pilipinas.

**CDA** – Cooperative Development Authority.

Consulting Services – Refer to services for Infrastructure Projects and other types of projects or activities of the GOP requiring adequate external technical and professional expertise that are beyond the capability and/or capacity of the GOP to undertake such as, but not limited to: (i) advisory and review services; (ii) pre-investment or feasibility studies; (iii) design; (iv) construction supervision; (v) management and related services; and (vi) other technical services or special studies. (2016 revised IRR, Section 5[i])

Contract – Refers to the agreement entered into between the Procuring Entity and the Supplier or Manufacturer or Distributor or Service Provider for procurement of Goods and Services; Contractor for Procurement of Infrastructure Projects; or Consultant or Consulting Firm for Procurement of Consulting Services; as the case may be, as recorded in the Contract Form signed by the parties, including all attachments and appendices thereto and all documents incorporated by reference therein.

**Contractor** – is a natural or juridical entity whose proposal was accepted by the Procuring Entity and to whom the Contract to execute the Work was awarded. Contractor as used in these Bidding Documents may likewise refer to a supplier, distributor, manufacturer, or consultant.

**CPI** – Consumer Price Index.

**DOLE** – Department of Labor and Employment.

**DTI** – Department of Trade and Industry.

**Foreign-funded Procurement or Foreign-Assisted Project** – Refers to procurement whose funding source is from a foreign government, foreign or international financing institution as specified in the Treaty or International or Executive Agreement. (2016 revised IRR, Section 5[b]).

**GFI** – Government Financial Institution.

**GOCC** – Government-owned and/or –controlled corporation.

Goods – Refer to all items, supplies, materials and general support services, except Consulting Services and Infrastructure Projects, which may be needed in the transaction of public businesses or in the pursuit of any government undertaking, project or activity, whether in the nature of equipment, furniture, stationery, materials for construction, or personal property of any kind, including non-personal or contractual services such as the repair and maintenance of equipment and furniture, as well as trucking, hauling, janitorial, security, and related or analogous services, as well as procurement of materials and supplies provided by the Procuring Entity for such services. The term "related" or "analogous services" shall include, but is not limited to, lease or purchase of office space, media advertisements, health maintenance services, and other services essential to the operation of the Procuring Entity. (2016 revised IRR, Section 5[r])

**GOP** – Government of the Philippines.

**Infrastructure Projects** – Include the construction, improvement, rehabilitation, demolition, repair, restoration or maintenance of roads and bridges, railways, airports, seaports, communication facilities, civil works components of information technology projects, irrigation, flood control and drainage, water supply, sanitation, sewerage and solid waste management systems, shore protection, energy/power and electrification facilities, national buildings, school buildings, hospital buildings, and other related construction projects of the government. Also referred to as *civil works or works*. (2016 revised IRR, Section 5[u])

LGUs – Local Government Units.

NFCC - Net Financial Contracting Capacity.

**NGA** – National Government Agency.

**PCAB** – Philippine Contractors Accreditation Board.

PhilGEPS - Philippine Government Electronic Procurement System.

**Procurement Project** – refers to a specific or identified procurement covering goods, infrastructure project or consulting services. A Procurement Project shall be described, detailed, and scheduled in the Project Procurement Management Plan prepared by the agency which shall be consolidated in the procuring entity's Annual Procurement Plan. (GPPB Circular No. 06-2019 dated 17 July 2019)

**PSA** – Philippine Statistics Authority.

**SEC** – Securities and Exchange Commission.

**SLCC** – Single Largest Completed Contract.

**UN** – United Nations.

# Section I. Invitation to Bid

# **Notes on the Invitation to Bid**

The Invitation to Bid (IB) provides information that enables potential Bidders to decide whether to participate in the procurement at hand. The IB shall be posted in accordance with Section 21.2 of the 2016 revised IRR of RA No. 9184.

Apart from the essential items listed in the Bidding Documents, the IB should also indicate the following:

- a. The date of availability of the Bidding Documents, which shall be from the time the IB is first advertised/posted until the deadline for the submission and receipt of bids;
- b. The place where the Bidding Documents may be acquired or the website where it may be downloaded;
- c. The deadline for the submission and receipt of bids; and
- d. Any important bid evaluation criteria.

The IB should be incorporated into the Bidding Documents. The information contained in the IB must conform to the Bidding Documents and in particular to the relevant information in the Bid Data Sheet.



Republic of the Philippines Department of Agriculture

#### SUGAR REGULATORY ADMINISTRATION

Sugar Center Bldg., North Avenue, Diliman, Quezon City, Philippines 1101 TIN 000-784-336

Website: http://www.sra.gov.ph Email Address: srahead@sra.gov.ph

Tel No. (632) 8929-3633, (632) 3455-2135, (632) 3455-3376

# INVITATION TO BID FOR VARIOUS INFRASTRUCTURE PROJECTS (2022-SIDA-11)

- 1. The SUGAR REGULATORY ADMINISTRATION, through the SIDA GAA 2022 intends to apply the sum of:
  - ➤ Five Hundred Thousand Pesos (₱500,000.00) for Lot A
  - ➤ One Million Five Hundred Thousand Pesos (₱1,500,000.00) for Lot B
  - ➤ One Million Pesos (₱1,000,000.00) for Lot C
  - ➤ Eight Hundred Thousand Pesos (₱800,000.00) for Lot D

The above-stated being the ABCs to payments under the contract for:

Lot	Contract Identification No.
A. Rehabilitation of Micro-Propagation Nursery	2022-SIDA-11-A
B. Repair of Three (3) units Greenhouse	2022-SIDA-11-B
C. Repair of One (1) unit Bodega	2022-SIDA-11-C
D. Repair of Two (2) units Screen House	2022-SIDA-11-D

- 2. The SUGAR REGULATORY ADMINISTRATION now invites bids for the above Procurement Project. Completion of the Works is required within ninety (90) calendar days upon receipt of the Notice to Proceed. Bidders should have completed a contract similar to the Project. The description of an eligible bidder is contained in the Bidding Documents, particularly, in Section II (Instructions to Bidders).
- 3. Bidding will be conducted through open competitive bidding procedures using non-discretionary "pass/fail" criterion as specified in the 2016 revised Implementing Rules and Regulations (IRR) of Republic Act (RA) No. 9184.
- 4. Interested bidders may obtain further information from SUGAR REGULATORY ADMINISTRATION and inspect the Bidding Documents at the address given below from 8:00 A.M. to 5:00 P.M.
- 5. A complete set of Bidding Documents may be acquired by interested Bidders on November 14, 2022 to December 5, 2022 from the given address and website(s) below upon payment of the applicable fee for the Bidding Documents, pursuant to the latest Guidelines issued by the GPPB in the amounts indicated below. The Procuring Entity shall allow the bidder to present its proof of payment for the fees in person or through electronic means.





Lot	Description	Fee (₱)
A	Rehabilitation of Micro-Propagation Nursery	₱500.00
В	Repair of Three (3) units Greenhouse	₱1,500.00
С	Repair of One (1) unit Bodega	₱1,000.00
D	Repair of Two (2) units Screen House	₱800.00

- 6. The SUGAR REGULATORY ADMINISTRATION will hold a Pre-Bid Conference on November 21, 2022; 10:30 A.M at the SRA-Bacolod RD&E Conference Room, Araneta St., Singcang, Bacolod City. This shall be open to prospective bidders who shall have the option to attend either physically or through video conferencing via the Zoom platform.
- 7. Bids must be duly received by the BAC Secretariat through manual submission at the office address indicated below, on or before December 5, 2022; 10:00 A.M. Late bids shall not be accepted.
- 8. All bids must be accompanied by a bid security in any of the acceptable forms and in the amount stated in **ITB** Clause 16.
- 9. Bid opening shall be on December 5, 2022; 10:30 A.M. at the given address below and will be made available via Zoom platform for those who choose to attend virtually. Bids will be opened in the presence of the bidders' representatives who choose to attend the activity.
- 10. The SUGAR REGULATORY ADMINISTRATION reserves the right to reject any and all bids, declare a failure of bidding, or not award the contract at any time prior to contract award in accordance with Sections 35.6 and 41 of the 2016 revised Implementing Rules and Regulations (IRR) of RA No. 9184, without thereby incurring any liability to the affected bidder or bidders.
- 11. For further information, please refer to:

MARIA LUCIA C. SANCHEZ
RBAC Secretariat Head
Sugar Regulatory Administration
Araneta St., Singcang, Bacolod City, Negros Occidental 6100
sra.rbac@sra.gov.ph
Tel. (034) 460-8530
www.sra.gov.ph

12. You may visit the following websites for downloading of Bidding Documents:

www.sra.gov.ph www.philgeps.gov.ph

November 14, 2022

ATTY. IGNACIO S. SANTILLANA

Chairperson

Regional Bids and Awards Committee

# Section II. Instructions to Bidders

# **Notes on the Instructions to Bidders**

This Section on the Instruction to Bidders (ITB) provides the information necessary for bidders to prepare responsive bids, in accordance with the requirements of the Procuring Entity. It also provides information on bid submission, eligibility check, opening and evaluation of bids, post-qualification, and on the award of contract.

## 1. Scope of Bid

The Procuring Entity, SUGAR REGULATORY ADMINISTRATION invites Bids for the **Rehabilitation of Micro-Propagation Nursery, Repair of Three (3) units Greenhouse, Repair of One (1) unit Bodega and Repair of Two (2) units Screen House**, with Project Identification Numbers 2022-SIDA-11-A, 2022-SIDA-11-B, 2022-SIDA-11-C and 2022-SIDA-11-D, respectively.

The Procurement Project (referred to herein as "Project") is for the construction of Works, as described in Section VI (Specifications).

# 2. Funding Information

- 2.1. The GOP through the source of funding as indicated below for 2022 in the amount of Three Million Eight Hundred Thousand Pesos (₱3,800,000.00).
- 2.2. The source of funding is: NGA, the General Appropriations Act or Special Appropriations.

# 3. Bidding Requirements

The Bidding for the Project shall be governed by all the provisions of RA No. 9184 and its 2016 revised IRR, including its Generic Procurement Manual and associated policies, rules and regulations as the primary source thereof, while the herein clauses shall serve as the secondary source thereof.

Any amendments made to the IRR and other GPPB issuances shall be applicable only to the ongoing posting, advertisement, or invitation to bid by the BAC through the issuance of a supplemental or bid bulletin.

The Bidder, by the act of submitting its Bid, shall be deemed to have inspected the site, determined the general characteristics of the contracted Works and the conditions for this Project, such as the location and the nature of the work; (b) climatic conditions; (c) transportation facilities; (c) nature and condition of the terrain, geological conditions at the site communication facilities, requirements, location and availability of construction aggregates and other materials, labor, water, electric power and access roads; and (d) other factors that may affect the cost, duration and execution or implementation of the contract, project, or work and examine all instructions, forms, terms, and project requirements in the Bidding Documents.

# 4. Corrupt, Fraudulent, Collusive, Coercive, and Obstructive Practices

The Procuring Entity, as well as the Bidders and Contractors, shall observe the highest standard of ethics during the procurement and execution of the contract. They or through an agent shall not engage in corrupt, fraudulent, collusive, coercive, and obstructive practices defined under Annex "I" of the 2016 revised IRR of RA No. 9184 or other integrity violations in competing for the Project.

## 5. Eligible Bidders

- 5.1. Only Bids of Bidders found to be legally, technically, and financially capable will be evaluated.
- 5.2. The Bidder must have an experience of having completed a Single Largest Completed Contract (SLCC) that is similar to this Project, equivalent to at least fifty percent (50%) of the ABC adjusted, if necessary, by the Bidder to current prices using the PSA's CPI, except under conditions provided for in Section 23.4.2.4 of the 2016 revised IRR of RA No. 9184.

A contract is considered to be "similar" to the contract to be bid if it has the major categories of work stated in the **BDS**.

- 5.3. For Foreign-funded Procurement, the Procuring Entity and the foreign government/foreign or international financing institution may agree on another track record requirement, as specified in the Bidding Document prepared for this purpose.
- 5.4. The Bidders shall comply with the eligibility criteria under Section 23.4.2 of the 2016 IRR of RA No. 9184.

# 6. Origin of Associated Goods

There is no restriction on the origin of Goods other than those prohibited by a decision of the UN Security Council taken under Chapter VII of the Charter of the UN.

## 7. Subcontracts

7.1. The Bidder may subcontract portions of the Project to the extent allowed by the Procuring Entity as stated herein, but in no case more than fifty percent (50%) of the Project.

The Procuring Entity has prescribed that:

Subcontracting is not allowed.

7.2. Subcontracting of any portion of the Project does not relieve the Contractor of any liability or obligation under the Contract. The Supplier will be responsible for the acts, defaults, and negligence of any subcontractor, its agents, servants, or workmen as fully as if these were the Contractor's own acts, defaults, or negligence, or those of its agents, servants, or workmen.

#### 8. Pre-Bid Conference

The Procuring Entity will hold a pre-bid conference for this Project on the specified date and time and either at its physical address SRA-Bacolod RD&E Conference Room, Araneta St., Singcang, Bacolod City and/or through videoconferencing/webcasting as indicated in paragraph 6 of the **IB**.

# 9. Clarification and Amendment of Bidding Documents

Prospective bidders may request for clarification on and/or interpretation of any part of the Bidding Documents. Such requests must be in writing and received by the Procuring Entity, either at its given address or through electronic mail indicated in the **IB**, at least ten (10) calendar days before the deadline set for the submission and receipt of Bids.

# 10. Documents Comprising the Bid: Eligibility and Technical Components

- 10.1. The first envelope shall contain the eligibility and technical documents of the Bid as specified in **Section IX. Checklist of Technical and Financial Documents**.
- 10.2. If the eligibility requirements or statements, the bids, and all other documents for submission to the BAC are in foreign language other than English, it must be accompanied by a translation in English, which shall be authenticated by the appropriate Philippine foreign service establishment, post, or the equivalent office having jurisdiction over the foreign bidder's affairs in the Philippines. For Contracting Parties to the Apostille Convention, only the translated documents shall be authenticated through an apostille pursuant to GPPB Resolution No. 13-2019 dated 23 May 2019. The English translation shall govern, for purposes of interpretation of the bid.
- 10.3. A valid special PCAB License in case of Joint Ventures, and registration for the type and cost of the contract for this Project. Any additional type of Contractor license or permit shall be indicated in the **BDS**.
- 10.4. A List of Contractor's key personnel (e.g., Project Manager, Project Engineers, Materials Engineers, and Foremen) assigned to the contract to be bid, with their complete qualification and experience data shall be provided. These key personnel must meet the required minimum years of experience set in the **BDS**.
- 10.5. A List of Contractor's major equipment units, which are owned, leased, and/or under purchase agreements, supported by proof of ownership, certification of availability of equipment from the equipment lessor/vendor for the duration of the project, as the case may be, must meet the minimum requirements for the contract set in the **BDS**.

# 11. Documents Comprising the Bid: Financial Component

- 11.1. The second bid envelope shall contain the financial documents for the Bid as specified in **Section IX. Checklist of Technical and Financial Documents**.
- 11.2. Any bid exceeding the ABC indicated in paragraph 1 of the **IB** shall not be accepted.

11.3. For Foreign-funded procurement, a ceiling may be applied to bid prices provided the conditions are met under Section 31.2 of the 2016 revised IRR of RA No. 9184.

#### 12. Alternative Bids

Bidders shall submit offers that comply with the requirements of the Bidding Documents, including the basic technical design as indicated in the drawings and specifications. Unless there is a value engineering clause in the **BDS**, alternative Bids shall not be accepted.

#### 13. Bid Prices

All bid prices for the given scope of work in the Project as awarded shall be considered as fixed prices, and therefore not subject to price escalation during contract implementation, except under extraordinary circumstances as determined by the NEDA and approved by the GPPB pursuant to the revised Guidelines for Contract Price Escalation guidelines.

## 14. Bid and Payment Currencies

- 14.1. Bid prices may be quoted in the local currency or tradeable currency accepted by the BSP at the discretion of the Bidder. However, for purposes of bid evaluation, Bids denominated in foreign currencies shall be converted to Philippine currency based on the exchange rate as published in the BSP reference rate bulletin on the day of the bid opening.
- 14.2. Payment of the contract price shall be made in Philippine Pesos.

### 15. Bid Security

- 15.1. The Bidder shall submit a Bid Securing Declaration or any form of Bid Security in the amount indicated in the **BDS**, which shall be not less than the percentage of the ABC in accordance with the schedule in the **BDS**.
- 15.2. The Bid and bid security shall be valid until April 4, 2023. Any bid not accompanied by an acceptable bid security shall be rejected by the Procuring Entity as non-responsive.

# 16. Sealing and Marking of Bids

Each Bidder shall submit one copy of the first and second components of its Bid.

The Procuring Entity may request additional hard copies and/or electronic copies of the Bid. However, failure of the Bidders to comply with the said request shall not be a ground for disqualification.

If the Procuring Entity allows the submission of bids through online submission to the given website or any other electronic means, the Bidder shall submit an electronic copy

of its Bid, which must be digitally signed. An electronic copy that cannot be opened or is corrupted shall be considered non-responsive and, thus, automatically disqualified.

#### 17. Deadline for Submission of Bids

The Bidders shall submit on the specified date and time and either at its physical address or through online submission as indicated in paragraph 7 of the **IB**.

# 18. Opening and Preliminary Examination of Bids

18.1. The BAC shall open the Bids in public at the time, on the date, and at the place specified in paragraph 9 of the **IB**. The Bidders' representatives who are present shall sign a register evidencing their attendance. In case videoconferencing, webcasting or other similar technologies will be used, attendance of participants shall likewise be recorded by the BAC Secretariat.

In case the Bids cannot be opened as scheduled due to justifiable reasons, the rescheduling requirements under Section 29 of the 2016 revised IRR of RA No. 9184 shall prevail.

18.2. The preliminary examination of Bids shall be governed by Section 30 of the 2016 revised IRR of RA No. 9184.

# 19. Detailed Evaluation and Comparison of Bids

- 19.1. The Procuring Entity's BAC shall immediately conduct a detailed evaluation of all Bids rated "passed" using non-discretionary pass/fail criteria. The BAC shall consider the conditions in the evaluation of Bids under Section 32.2 of 2016 revised IRR of RA No. 9184.
- 19.2. If the Project allows partial bids, all Bids and combinations of Bids as indicated in the **BDS** shall be received by the same deadline and opened and evaluated simultaneously so as to determine the Bid or combination of Bids offering the lowest calculated cost to the Procuring Entity. Bid Security as required by **ITB** Clause 15 shall be submitted for each contract (lot) separately.
- 19.3. In all cases, the NFCC computation pursuant to Section 23.4.2.6 of the 2016 revised IRR of RA No. 9184 must be sufficient for the total of the ABCs for all the lots participated in by the prospective Bidder.

## 20. Post Qualification

Within a non-extendible period of five (5) calendar days from receipt by the Bidder of the notice from the BAC that it submitted the Lowest Calculated Bid, the Bidder shall submit its latest income and business tax returns filed and paid through the BIR Electronic Filing and Payment System (eFPS), and other appropriate licenses and permits required by law and stated in the **BDS**.

# 21. Signing of the Contract

The documents required in Section 37.2 of the 2016 revised IRR of RA No. 9184 shall form part of the Contract. Additional Contract documents are indicated in the **BDS**.

# Section III. Bid Data Sheet

# **Notes on the Bid Data Sheet (BDS)**

The Bid Data Sheet (BDS) consists of provisions that supplement, amend, or specify in detail, information, or requirements included in the ITB found in Section II, which are specific to each procurement.

This Section is intended to assist the Procuring Entity in providing the specific information in relation to corresponding clauses in the ITB and has to be prepared for each specific procurement.

The Procuring Entity should specify in the BDS information and requirements specific to the circumstances of the Procuring Entity, the processing of the procurement, and the bid evaluation criteria that will apply to the Bids. In preparing the BDS, the following aspects should be checked:

- a. Information that specifies and complements provisions of the ITB must be incorporated.
- b. Amendments and/or supplements, if any, to provisions of the ITB as necessitated by the circumstances of the specific procurement, must also be incorporated.

# **Bid Data Sheet**

ITB Clause				
5.2	For this purpose, contracts similar to the Project refer to contracts which have			
	the same major categories of work, which shall be:			
	The contracts similar to the r	mainata ama aa fallayya.		
	The contracts similar to the p	orojects are, as ronows:		
	Vertical Infrastructure Project	ets		
10.3	None.			
The key personnel must meet the required minimum y below:			years of experience set	
	Key Personnel	General Experience	Relevant Experience	
	Project Construction	Civil Engineer/Licensed	10 years	
	Engineer			
	Project Engineer	Civil Engineer	5 years	
	Electrical Engineer	Electrical	5 years	
		Engineer/Licensed		
	Safety Engineer	Electrical Engineer/	2 years with	
		Mechanical Engineer/	COSH/BOSH	
		Civil Engineer	Certificate of Training	
	Electrician	ctrician Registered Master Electrician		
	General Foreman 5 years		5 years	
			5 years	
	Skilled Workers		3 years	
	Laborers		2 years	
10.5	The minimum major equipment requirements are the following:			
	Equipment	Capacity	Number of Unit	
	Welding Machine	300A	1 unit	
	Cutter/Grinder	100MM 700W	2 units	
	Bagger Mixer	One (1)	1 unit	
	Plate Compactor	6.5HP	1 unit	
	Electric Drill	½ in O	1 unit	
12	None.			

15.1	The bid security shall be in the form of a Bid Securing Declaration or any of the
	following forms and amounts:

a. The amount of not less than what is indicated below for each Lot if bid security is in cash, cashier's/manager's check, bank draft/guarantee or irrevocable letter of credit;

Lot	Description	ABC (₱)	Bid Security
A	Rehabilitation of Micro- Propagation Nursery	₱500,000.00	₱10,000.00
В	Repair of Three (3) units Greenhouse	₱1,500,000.00	₱30,000.00
С	Repair of One (1) unit Bodega	₱1,000,000.00	₱20,000.00
D	Repair of Two (2) units Screen House	₱800,000.00	₱16,000.00

or

b. The amount of not less than what is indicated below for each Lot if bid security is in Surety Bond.

Lot	Description	ABC (₱)	Bid Security
A	Rehabilitation of Micro- Propagation Nursery	₱500,000.00	₱25,000.00
В	Repair of Three (3) units Greenhouse	₱1,500,000.00	₱75,000.00
С	Repair of One (1) unit Bodega	₱1,000,000.00	₱50,000.00
D	Repair of Two (2) units Screen House	₱800,000.00	₱40,000.00

# 20 Philippine Contractors Accreditation Board (PCAB) license

Additional contract documents relevant to the Project that may be required by existing laws and/or the Procuring Entity, such as construction schedule and Scurve, manpower schedule, construction methods, equipment utilization schedule, construction safety and health program approved by the DOLE, and Programme Evaluation Review Technique / Critical Path Method (PERT/CPM) or other acceptable tools of project scheduling.

# Section IV. General Conditions of Contract

# **Notes on the General Conditions of Contract**

The General Conditions of Contract (GCC) in this Section, read in conjunction with the Special Conditions of Contract in Section V and other documents listed therein, should be a complete document expressing all the rights and obligations of the parties.

Matters governing performance of the Contractor, payments under the contract, or matters affecting the risks, rights, and obligations of the parties under the contract are included in the GCC and Special Conditions of Contract.

Any complementary information, which may be needed, shall be introduced only through the Special Conditions of Contract.

# 1. Scope of Contract

This Contract shall include all such items, although not specifically mentioned, that can be reasonably inferred as being required for its completion as if such items were expressly mentioned herein. All the provisions of RA No. 9184 and its 2016 revised IRR, including the Generic Procurement Manual, and associated issuances, constitute the primary source for the terms and conditions of the Contract, and thus, applicable in contract implementation. Herein clauses shall serve as the secondary source for the terms and conditions of the Contract.

This is without prejudice to Sections 74.1 and 74.2 of the 2016 revised IRR of RA No. 9184 allowing the GPPB to amend the IRR, which shall be applied to all procurement activities, the advertisement, posting, or invitation of which were issued after the effectivity of the said amendment.

# 2. Sectional Completion of Works

If sectional completion is specified in the **Special Conditions of Contract** (SCC), references in the Conditions of Contract to the Works, the Completion Date, and the Intended Completion Date shall apply to any Section of the Works (other than references to the Completion Date and Intended Completion Date for the whole of the Works).

#### 3. Possession of Site

- 3.1 The Procuring Entity shall give possession of all or parts of the Site to the Contractor based on the schedule of delivery indicated in the SCC, which corresponds to the execution of the Works. If the Contractor suffers delay or incurs cost from failure on the part of the Procuring Entity to give possession in accordance with the terms of this clause, the Procuring Entity's Representative shall give the Contractor a Contract Time Extension and certify such sum as fair to cover the cost incurred, which sum shall be paid by Procuring Entity.
  - 3.2 If possession of a portion is not given by the above date, the Procuring Entity will be deemed to have delayed the start of the relevant activities. The resulting adjustments in contract time to address such delay may be addressed through contract extension provided under Annex "E" of the 2016 revised IRR of RA No. 9184.

### 4. The Contractor's Obligations

The Contractor shall employ the key personnel named in the Schedule of Key Personnel indicating their designation, in accordance with **ITB** Clause 10.3 and specified in the **BDS**, to carry out the supervision of the Works.

The Procuring Entity will approve any proposed replacement of key personnel only if their relevant qualifications and abilities are equal to or better than those of the personnel listed in the Schedule.

## 5. Performance Security

- 5.1. Within ten (10) calendar days from receipt of the Notice of Award from the Procuring Entity but in no case later than the signing of the contract by both parties, the successful Bidder shall furnish the performance security in any of the forms prescribed in Section 39 of the 2016 revised IRR.
- 5.2. The Contractor, by entering into the Contract with the Procuring Entity, acknowledges the right of the Procuring Entity to institute action pursuant to RA No. 3688 against any subcontractor be they an individual, firm, partnership, corporation, or association supplying the Contractor with labor, materials and/or equipment for the performance of this Contract.

# 6. Site Investigation Reports

The Contractor, in preparing the Bid, shall rely on any Site Investigation Reports referred to in the SCC supplemented by any information obtained by the Contractor.

# 7. Warranty

- 7.1. In case the Contractor fails to undertake the repair works under Section 62.2.2 of the 2016 revised IRR, the Procuring Entity shall forfeit its performance security, subject its property(ies) to attachment or garnishment proceedings, and perpetually disqualify it from participating in any public bidding. All payables of the GOP in his favor shall be offset to recover the costs.
- 7.2. The warranty against Structural Defects/Failures, except that occasioned-on force majeure, shall cover the period from the date of issuance of the Certificate of Final Acceptance by the Procuring Entity. Specific duration of the warranty is found in the **SCC**.

# 8. Liability of the Contractor

Subject to additional provisions, if any, set forth in the SCC, the Contractor's liability under this Contract shall be as provided by the laws of the Republic of the Philippines.

If the Contractor is a joint venture, all partners to the joint venture shall be jointly and severally liable to the Procuring Entity.

### 9. Termination for Other Causes

Contract termination shall be initiated in case it is determined *prima facie* by the Procuring Entity that the Contractor has engaged, before, or during the implementation of the contract, in unlawful deeds and behaviors relative to contract acquisition and implementation, such as, but not limited to corrupt, fraudulent, collusive, coercive, and obstructive practices as stated in **ITB** Clause 4.

## 10. Dayworks

Subject to the guidelines on Variation Order in Annex "E" of the 2016 revised IRR of RA No. 9184, and if applicable as indicated in the SCC, the Dayworks rates in the Contractor's Bid shall be used for small additional amounts of work only when the Procuring Entity's Representative has given written instructions in advance for additional work to be paid for in that way.

## 11. Program of Work

- 11.1. The Contractor shall submit to the Procuring Entity's Representative for approval the said Program of Work showing the general methods, arrangements, order, and timing for all the activities in the Works. The submissions of the Program of Work are indicated in the **SCC**.
- 11.2. The Contractor shall submit to the Procuring Entity's Representative for approval an updated Program of Work at intervals no longer than the period stated in the SCC. If the Contractor does not submit an updated Program of Work within this period, the Procuring Entity's Representative may withhold the amount stated in the SCC from the next payment certificate and continue to withhold this amount until the next payment after the date on which the overdue Program of Work has been submitted.

# 12. Instructions, Inspections and Audits

The Contractor shall permit the GOP or the Procuring Entity to inspect the Contractor's accounts and records relating to the performance of the Contractor and to have them audited by auditors of the GOP or the Procuring Entity, as may be required.

# 13. Advance Payment

The Procuring Entity shall, upon a written request of the Contractor which shall be submitted as a Contract document, make an advance payment to the Contractor in an amount not exceeding fifteen percent (15%) of the total contract price, to be made in lump sum, or at the most two installments according to a schedule specified in the **SCC**, subject to the requirements in Annex "E" of the 2016 revised IRR of RA No. 9184.

# 14. Progress Payments

The Contractor may submit a request for payment for Work accomplished. Such requests for payment shall be verified and certified by the Procuring Entity's Representative/Project Engineer. Except as otherwise stipulated in the SCC, materials and equipment delivered on the site but not completely put in place shall not be included for payment.

# 15. Operating and Maintenance Manuals

15.1. If required, the Contractor will provide "as built" Drawings and/or operating and maintenance manuals as specified in the **SCC.** 

15.2. If the Contractor does not provide the Drawings and/or manuals by the dates stated above, or they do not receive the Procuring Entity's Representative's approval, the Procuring Entity's Representative may withhold the amount stated in the SCC from payments due to the Contractor.

# Section V. Special Conditions of Contract

# **Notes on the Special Conditions of Contract**

Similar to the BDS, the clauses in this Section are intended to assist the Procuring Entity in providing contract-specific information in relation to corresponding clauses in the GCC found in Section IV.

The Special Conditions of Contract (SCC) complement the GCC, specifying contractual requirements linked to the special circumstances of the Procuring Entity, the Procuring Entity's country, the sector, and the Works procured. In preparing this Section, the following aspects should be checked:

- a. Information that complements provisions of the GCC must be incorporated.
- b. Amendments and/or supplements to provisions of the GCC as necessitated by the circumstances of the specific purchase, must also be incorporated.

However, no special condition which defeats or negates the general intent and purpose of the provisions of the GCC should be incorporated herein.

# **Special Conditions of Contract**

GCC Clause			
2	Not applicable.		
4.1	Upon receipt of the Notice to Proceed		
6	The site investigation reports are: The Civil Works Pre-Inspection Report and the Ocular Site Inspection conducted by the prospective Contractor		
7.2	Fifteen (15) years.		
10	Dayworks are applicable at the rate shown in the CorBid.	ntractor's original	
11.1	The Contractor shall submit the Program of Work to the Procuring Entity's Representative within seven (7) days of delivery of the Notice of Award.		
11.2	The amount to be withheld for late submission of an up Work per project are, as follows:	dated Program of	
	Lot A. Rehabilitation of Micro-Propagation Nursery	₱50,000.00	
	Lot B. Repair of Three (3) units Greenhouse	₱150,000.00	
	Lot C. Repair of One (1) unit Bodega	₱100,000.00	
	Lot D. Repair of Two (2) units Screen House	₱80,000.00	
13	The amount of the advance payment per project are, as follows:		
	Lot A. Rehabilitation of Micro-Propagation Nursery ₱75,00		
	Lot B. Repair of Three (3) units Greenhouse ₱225,000.00		
	Lot C. Repair of One (1) unit Bodega ₱150,000.00		
	Lot D. Repair of Two (2) units Screen House ₱120,000.00		
14	Not allowed		
15.1	The date by which operating and maintenance manuals are required is upon issuance of the Certificate of Acceptance.		
	The date by which "as built" drawings are required is upon issuance of the Certificate of Acceptance.		
15.2	The amount to be withheld for failing to produce "as built" drawings and/or operating and maintenance manuals by the date required per project are, as follows:		
	Lot A. Rehabilitation of Micro-Propagation Nursery ₱50,000.00		
	Lot B. Repair of Three (3) units Greenhouse ₱150,000.00		
	Lot C. Repair of One (1) unit Bodega ₱100,000.00		
	Lot D. Repair of Two (2) units Screen House ₱80,000.00		

# Section VI. Specifications

# **Notes on Specifications**

A set of precise and clear specifications is a prerequisite for Bidders to respond realistically and competitively to the requirements of the Procuring Entity without qualifying or conditioning their Bids. In the context of international competitive bidding, the specifications must be drafted to permit the widest possible competition and, at the same time, present a clear statement of the required standards of workmanship, materials, and performance of the goods and services to be procured. Only if this is done will the objectives of economy, efficiency, and fairness in procurement be realized, responsiveness of Bids be ensured, and the subsequent task of bid evaluation facilitated. The specifications should require that all goods and materials to be incorporated in the Works be new, unused, of the most recent or current models, and incorporate all recent improvements in design and materials unless provided otherwise in the Contract.

Samples of specifications from previous similar projects are useful in this respect. The use of metric units is mandatory. Most specifications are normally written specially by the Procuring Entity or its representative to suit the Works at hand. There is no standard set of Specifications for universal application in all sectors in all regions, but there are established principles and practices, which are reflected in these PBDs.

There are considerable advantages in standardizing General Specifications for repetitive Works in recognized public sectors, such as highways, ports, railways, urban housing, irrigation, and water supply, in the same country or region where similar conditions prevail. The General Specifications should cover all classes of workmanship, materials, and equipment commonly involved in construction, although not necessarily to be used in a particular Works Contract. Deletions or addenda should then adapt the General Specifications to the particular Works.

Care must be taken in drafting specifications to ensure that they are not restrictive. In the specification of standards for goods, materials, and workmanship, recognized international standards should be used as much as possible. Where other particular standards are used, whether national standards or other standards, the specifications should state that goods, materials, and workmanship that meet other authoritative standards, and which ensure substantially equal or higher quality than the standards mentioned, will also be acceptable. The following clause may be inserted in the SCC.

#### Sample Clause: Equivalency of Standards and Codes

Wherever reference is made in the Contract to specific standards and codes to be met by the goods and materials to be furnished, and work performed or tested, the provisions of the latest current edition or revision of the relevant standards and codes in effect shall apply, unless otherwise expressly stated in the Contract. Where such standards and codes are national, or relate to a particular country or region, other authoritative standards that ensure a substantially equal or higher quality than the standards and codes specified will be accepted subject to the Procuring Entity's Representative's prior review and written consent.

Differences between the standards specified and the proposed alternative standards shall be fully described in writing by the Contractor and submitted to the Procuring Entity's Representative at least twenty-eight (28) days prior to the date when the Contractor desires the Procuring Entity's Representative's consent. In the event the Procuring Entity's Representative determines that such proposed deviations do not ensure substantially equal or higher quality, the Contractor shall comply with the standards specified in the documents.

These notes are intended only as information for the Procuring Entity or the person drafting the Bidding Documents. They should not be included in the final Bidding Documents.

# Lot A. Rehabilitation of Micro-Propagation Nursery

NAME OF PROJECT

: REHABILITATION OF MICRO-PROPAGATION NURSERY

LOCATION

: LGAREC, LA CARLOTA, NEGROS OCCIDENTAL

OWNER

: SUGAR REGULATORY ADMINISTRATION

ABC DURATION : PHP 500,000.00 : 90 CALENDAR DAYS

#### SCOPE OF WORK

- 1. Mobilization and Demobilization;
- Clearing, lay-out, removal of existing broken plastic roofing and G.I. sheet roofing;
- 3. Removal/pull-out of old roof frames and other roof supports;
- 4. Concrete chipping, excavations of column footings;
- 5. Fabrication of B.I. pipe column and supports;
- 6. Fabrication of scaffoldings and other supports;
- 7. Installations of posts and concrete pouring on column footings;
- 8. Fabrications/installations of B.I. beam and supports;
- 9. Lay-out, cutting and fabrications of roof frames/truss and truss members;
- 10. Installations of roof trusses and roof sheets;
- Installations and fixing of shedding net walls and aluminum bar net support installations;
- 12. Project area clearing after work completion.

NAME OF PROJECT

: REHABILTATION OF MICRO-PROPAGATION NURSERY

LOCATION OWNER : LGAREC, LA CARLOTA CITY, NEG. OCC. : SUGAR REGULATORY ADMINISTRATION

SUBJECT

: TECHNICAL SPECIFICATIONS

ABC

A . A . . .

: Php 500,000.00

DURATION

: 90 CALENDAR DAYS

#### I. GENERAL REQUIREMENTS

#### Scope of Work

This section shall include the mobilization and demobilization of Contractor's plant, equipment, materials and employee to the site; compliance with the contract requirements; this section shall include the furnishing of labor, materials, transportation, tools, supplies, plant, equipment and appurtenances to complete satisfactorily the construction of the proposed subproject.

#### Mobilization and Demobilization

The Contractor upon receipt of the Notice to Proceed shall immediately mobilize and transport his plant, equipment, materials and employees to the site and demobilize or remove the same at the completion of subproject.

#### **Compliance with Contract Requirements**

Control of on Site Construction

Prior to the start of any definable feature of the work, the Contractor must perform the necessary inspection to include as follows:

- (1) Review of Contract Documents to make sure that material, equipment and products have been tested, submitted and approved.
- (2) Physical examination of materials and equipment to assure its conformity to the specifications, plans, shop drawings and other data.
- (3) As soon as the work has been started the Contractor shall conduct initial inspection to check and review the workmanship in compliance with the contract requirements for a particular item of work.
- (4) The Contractor shall perform these inspections on a regular basis to assure continuing compliance with the contract requirements until completion of a particular type of work

#### **Preconstruction Meetings**

Prior to the start of construction, Contractor's material men or vendors whose presence is required, must attend preconstruction meetings as directed for the purpose of discussing the execution of work.

#### **Progress Meetings**

Progress meetings shall be called upon by the following for the purpose of discussing the implementation of the work.

(1) When called upon by the Engineer or the Procuring Entity or his representative for the purpose of discussing the execution of work. Contractor's material men or vendors whose presence is necessary or requested must attend progress meetings. Each of such meeting shall be held at the time and place designated by the Engineer or his representative.

Decisions and instructions agreed on these meetings shall be binding and conclusive on the contract. Minutes of this meeting shall be recorded and reasonable number of copies shall be furnished to the Contractor for distribution to various materials men and vendors involved.

(2) The Contractor may also call for a progress meeting for the purpose of coordinating, expediting and scheduling the work. In such meeting Contractor's material men or vendors, whose presence is necessary or requested are required to attend.

#### **Progress Reports and Construction Logbook**

The Contractor shall prepare and submit progress reports to the Engineer weekly and every 30 days for each month from the start of the sub-project's mobilization up to its completion, showing the work completed, work remaining to be done, the status of construction equipment, labor, and materials at the site and deliveries. Construction logbook shall be available showing actual works in daily basis including other information such as weather conditions, truck delivery, visitors, etc.

#### **Shop Drawings**

The Contractor shall submit and furnish shop drawings and samples accompanied with transmittal forms in accordance with the provision of the Conditions of Contract.

- (1) Transmittal forms shall be filled out in typewritten or ink with no alterations or interlineations unless initialled and dated before submittal. Shop drawings shall be submitted as the same size as the contract drawings when practicable, but in no case it shall exceed dimension of the contract drawings. The Contractor shall make preliminary check of all shop drawings for compliance with the contract documents and he shall stamp each print with statement of compliance with the requirements. The contractor may authorize his supplier to deal directly with the Engineer with regard to shop drawings; however ultimate responsibility for accuracy and completeness in the submittal shall remain with the Contractor.
- (2) The said shop drawing and transmittal shall be submitted at a time sufficiently early, to allow review of the same by the Engineer and to accommodate the rate of construction progress required under the contract. The contractor shall submit print copies of shop drawings with transmittal forms, and copies of brochures with transmittal forms, as required by the Engineer.
- (3) Any shop drawings and samples, submitted not accompanied by transmittal forms or where all applicable items on the forms are not completed will be returned for resubmittal. The Engineer who will check and evaluate mentioned shop drawings will retain print copy for his file and return the rest to the Contractor with notation. Returned shop drawings marked "No Exceptions Taken" or "Make Corrections Noted", means formal revision of said drawings will not be required. If it is marked "Amend-Resubmit" or "Rejected-Resubmit", the Contractor shall revise said drawing and shall submit revised drawing to the Consultant.
- (4) The Engineer shall process the submission and indicate the appropriate action on the shop drawings and transmittal forms. Construction of an item shall not be commenced before the Engineer has reviewed the pertinent shop drawing and returned it to the Contractor, marked as mentioned above. Revisions indicated on shop drawing shall be considered as changes necessary to meet the requirements of the contract drawings and specifications, and shall not be taken as the basis of claims for extra work. The Contractor shall have no claim for damages or extension of time due to any

delay, resulting from having Contractors make the required revisions, unless review by the Engineer was delayed beyond reasonable period of time and unless the Contractor can establish that such delay in revision resulted in delay of the project. Re-submittal procedure shall follow the same procedure as the initial submittal.

#### **Construction Photographs**

The Contractor shall take photographs during the progress of the work once a month, all taken where directed by the Engineer. At the completion of one project final photographs shall be taken by the Contractor as directed by the Engineer. Two prints of each photograph shall be sent to the Procuring Entity and one print to the Engineer. The photographs shall be neatly labelled, dated, and identified in a little box in the lower right hand corner, showing the date of exposure, project name, location and direction of view. All negatives and/or electronic copies shall be retained by the Contractor until completion of the work at which time they shall become the property of the Procuring Entity.

#### Cleaning-up

The Contractor shall at all times keep the construction area including storage area used by him free from accumulations of waste material or rubbish. Upon completion of construction, the Contractor Technical Specifications shall leave the work and premises in clean, neat and workmanlike conditions satisfactory to the Procuring Entity.

#### Documents to be submitted

The following documents shall be submitted by the Contractor to the Engineer and Procuring Entity prior to final payment and before issuance of final certificate of payment in accordance with the provisions of the Conditions of Contract.

- (1) The guarantee required by the Conditions of Contract and any other extended guarantees stated in the technical sections of the specifications.
- (2) A set of As-Built drawings shall be submitted showing accurate record of changes or deviations from the contract documents and the shop drawings indicating the work as actually installed. Records shall be arranged in order, in accordance with the various sections of the specifications and properly indexed with certifications of endorsement thereof, that each of the revised print of the drawings and specifications are complete and accurate. Prior to the application for final payment, and as a condition to its approval by the Engineer and the Procuring Entity, the Contractor shall deliver the records, drawings, and specifications.

#### II. EXCAVATION

All excavation shall be made to grade indicated in the drawings. The materials to be excavated shall include: any rock, earth and other materials of any nature description encountered in obtaining the indicated lines and grades. No fill or other surcharge loads shall be placed adjacent to any building or structure unless such building or structure is capable of withstanding the additional Loads caused by the fill surcharge.

#### III. BACKFILLING AND COMPACTION

When the concrete poured on the foundations has hardened and can already withstand the pressure resulting from fills, the materials removed from excavations shall be used for backfilling them. The fills and backfills shall be placed in layers not more than 150mm (6") in thickness. Each succeeding layer shall be thoroughly compacted by wetting, tamping and rolling.

#### IV. PLAIN AND REINFORCED CONCRETE

#### A. General Requirements

#### 1. Acronymns

100

The following acronyms for applicable standards/publications are referred to in this specification:

- a. ASTM American Society for Testing Materials
- b. ACI American Concrete Institute
- c. AWS American Welding Society
- d. AISC American Institute of Steel Construction

#### 2. Standard Specifications and Codes

The work covered by this Section unless otherwise specified or detailed, shall be governed by the Building Code requirements for Reinforced Concrete (ACI – 318), Standard Code for the Arc and Gas Welding Society. The latest edition of all standard specification or codes will be used.

#### 3. Coordination

The concrete work shall coordinated with the work of other trades to allow reasonable time to set sleeves, inserts and other accessories which must be in position before concrete bases.

#### 4. Workmanship

The Contractor shall be responsible for any additional cost which may result from concrete surfaces which are not finished to the required profile or elevation.

#### 5. Samples

The Contractor shall submit samples of cement and aggregates proposed for use in concrete work approval, enumerating names, sources and description of materials.

#### **B. Materials Requirements**

#### 1. Portland Cement

a. Portland cement shall conform to the requirements of ASTM C-150 Type for normal Portland cement; Type III for High Early Strength Portland Cement. Cement shall be any standard commercial brand in 40 kilograms per bag.

#### 2. Fine Aggregates

Sand shall be clean, hard, coarse river sand or crushed sand free from injurious amount of clay loam and vegetable matter and shall conform to ASTM C-33 or C-330.

#### 3. Coarse Aggregates

Gravel shall be river run gravel or broken stones. The maximum size shall be 1/5 of the nearest dimension between sides of forms of the concrete, or 3/4 of the minimum clear spacing between reinforcing bars, between rebars and forms whichever is smaller.

#### 4. Mixing Water

Water used in mixing concrete shall be clean and free from injurious amount of oils, acids, alkali, organic materials or other deleterious substances.

#### 5. Admixture

All air-entraining admixtures if used shall conform to ASTM C-260. Water reducing admixtures, retarding admixtures, and water reducing and accelerating admixtures, if used, shall conform to the requirements of ASTM C-494.

#### C. Proportioning of Concrete Mixture

All concrete works for this project shall be undertaken in accordance with the standard specifications for plain and reinforced concrete as approved by the Government.

The following proportions of concrete shall be used for various parts of the building:

1.	Footings and Columns	Class A (1 :2:4)
2.	Girders, Beams and Slabs	Class A (1 :2:4)
3.	Septic Vault Cover	Class A (1 :2:4)
4.	Concrete Hollow Block Footings	
5.	Concrete Slab on fill	

Class A concrete shall be a mixture of 1 part cement, 2 parts fine aggregates and 4 parts coarse aggregates by volume, plus enough water to make the mixture into a pliable paste.

Class B concrete shall be a mixture of 1 part cement, 2 1/2 parts fine aggregates and 5 parts coarse aggregates by volume, plus enough water to make the mixture into a pliable paste.

Class C concrete shall be a mixture of 1 part cement, 3 parts fine aggregates and 6 parts coarse aggregates by volume, plus enough water to make the mixture into a pliable paste.

The fine aggregates for concrete shall consists of natural sand or of inert materials with similar characteristics, having hard, clean and durable grains, free from organic matters or loam.

The coarse aggregates for concrete shall be of crushed rock or durable qualities, or clean and hard gravel. Size of the coarse aggregates to be used shall vary from 200mm (3/4") to 400mm (1 ½").

Concrete slabs on fill shall be poured on a layer of hard gravel fill spread over well-compacted and thoroughly tampered earth fill. Each concrete slab course to be poured shall not be more than one meter wide, and each course shall be poured alternatively to the indicated floor finishes.

# D. Steel Reinforcing Bars

Steel reinforcing bars to be used for this project shall consists of standard deformed structural bars meeting ASTM A-305 specifications.

The steel reinforcements for concrete shall be formed accurately according to sizes of the columns, beams, girders, footings, slab, etc., where they are to be used. They shall be tied together each bar intersection with gauge no. 16 G.I. tie wire or by welding and it shall conform with ASTM A-82.

No steel bars shall be installed unless it is free from rust, scale or other coating which would destroy or reduce the bond with concrete. The reinforcement bars must be positioned such that there is space between the steel at the sides and bottom of the forms.

#### E. Forms

Forms shall conform to the shape, lines and dimensions shown on the drawings. They shall be substantial and designed to resist the pressure and weight of the concrete.

Forms shall be properly tied and braced and shored so as to maintain their position and shape. Forms shall be sufficiently tight and strong to prevent leakage.

Removal of forms or shoring is subject to approval by the Engineer and under no circumstances shall bottom form and shoring be removed until after the members have acquired sufficient strength to support their weight and the load thereon. Forms shall remain in place for a minimum time as follows:

# V. POSTS/COLUMN

2 - 2 2 2 2

Posts/column shall be made of B.I. Pipe, 3 inches in diameter Sch.40. All other requirements shall be based on the drawing/program works and or by the assigned engineer

### VI. ROOF FRAMES AND ROOFING

# A. Roof Framing

Materials to be used shall be in accordance with the specified specifications provided in the drawings/program of works and or as directed by the assigned engineer. The metal to be used shall be painted with primer and a specified color enamel paint.

# B. Roofing

Roofing materials for nursery area is Corrugated Fiberglass sheets with specified thickness of 0.8mm. Pull-out roofing sheets (rib type roofing sheet) shall be used at the main structure of the nursery.

### VII. WALL

A specified fine net shall be used for walls of the nursery. Any alteration/changes of net specifications shall be approved by the end user.

# Lot B. Repair of Three (3) units Greenhouse

NAME OF PROJECT

: REPAIR OF 3 UNITS GREENHOUSE.

LOCATION

: LGAREC, LA CARLOTA, NEGROS OCCIDENTAL

OWNER

: SUGAR REGULATORY ADMINISTRATION

ABC

: PHP 500,000.00

DURATION

: 90 CALENDAR DAYS

### SCOPE OF WORK

1. Mobilization and Demobilization;

2. Scaffolding fabrications and other supports;

- Clearing, lay-out, removal of existing broken polycarbonate twin wall roofing, roofing screws and other roof debris;
- 4. Clearing, removal of net sidings and its fittings;
- 5. Cleaning, brushing and rust removal on steel frames;
- 6. Painting of steel frames;
- 7. Installations of polycarbonate roofing and roof dividers;
- 8. Installations of net sidings and fittings;
- 9. Removal/dismantling of deadbolt locks;
- 10. Installation of new deadbolt locks and its accessories;
- 11. Mortar capping/roughing | plastering of plant boxes; ull
- 12. Project area clearing after work completion.

NAME OF PROJECT : REPAIR OF 3 UNITS GREENHOUSE LOCATION : LGAREC, LA CARLOTA CITY, NEG. OCC.

OWNER : SUGAR REGULATORY ADMINISTRATION

SUBJECT : TECHNICAL SPECIFICATIONS

ABC : Php 1,500,000.00

DURATION : 90 CALENDAR DAYS

#### I. GENERAL REQUIREMENTS

#### Scope of Work

This section shall include the mobilization and demobilization of Contractor's plant, equipment, materials and employee to the site; compliance with the contract requirements; this section shall include the furnishing of labor, materials, transportation, tools, supplies, plant, equipment and appurtenances to complete satisfactorily the construction of the proposed subproject.

#### Mobilization and Demobilization

The Contractor upon receipt of the Notice to Proceed shall immediately mobilize and transport his plant, equipment, materials and employees to the site and demobilize or remove the same at the completion of subproject.

# Compliance with Contract Requirements

Control of on Site Construction

Prior to the start of any definable feature of the work, the Contractor must perform the necessary inspection to include as follows:

- (1) Review of Contract Documents to make sure that material, equipment and products have been tested, submitted and approved.
- (2) Physical examination of materials and equipment to assure its conformity to the specifications, plans, shop drawings and other data.
- (3) As soon as the work has been started the Contractor shall conduct initial inspection to check and review the workmanship in compliance with the contract requirements for a particular item of work.
- (4) The Contractor shall perform these inspections on a regular basis to assure continuing compliance with the contract requirements until completion of a particular type of work

# **Preconstruction Meetings**

Prior to the start of construction, Contractor's material men or vendors whose presence is required, must attend preconstruction meetings as directed for the purpose of discussing the execution of work.

#### **Progress Meetings**

Progress meetings shall be called upon by the following for the purpose of discussing the implementation of the work.

(1) When called upon by the Engineer or the Procuring Entity or his representative for the purpose of discussing the execution of work. Contractor's material men or vendors whose presence is necessary or requested must attend progress meetings. Each of

such meeting shall be held at the time and place designated by the Engineer or his representative.

Decisions and instructions agreed on these meetings shall be binding and conclusive on the contract. Minutes of this meeting shall be recorded and reasonable number of copies shall be furnished to the Contractor for distribution to various materials men and vendors involved.

(2) The Contractor may also call for a progress meeting for the purpose of coordinating, expediting and scheduling the work. In such meeting Contractor's material men or vendors, whose presence is necessary or requested are required to attend.

# **Progress Reports and Construction Logbook**

The Contractor shall prepare and submit progress reports to the Engineer weekly and every 30 days for each month from the start of the sub-project's mobilization up to its completion, showing the work completed, work remaining to be done, the status of construction equipment, labor, and materials at the site and deliveries. Construction logbook shall be available showing actual works in daily basis including other information such as weather conditions, truck delivery, visitors, etc.

#### **Shop Drawings**

The Contractor shall submit and furnish shop drawings and samples accompanied with transmittal forms in accordance with the provision of the Conditions of Contract.

- (1) Transmittal forms shall be filled out in typewritten or ink with no alterations or interlineations unless initialled and dated before submittal. Shop drawings shall be submitted as the same size as the contract drawings when practicable, but in no case it shall exceed dimension of the contract drawings. The Contractor shall make preliminary check of all shop drawings for compliance with the contract documents and he shall stamp each print with statement of compliance with the requirements. The contractor may authorize his supplier to deal directly with the Engineer with regard to shop drawings; however ultimate responsibility for accuracy and completeness in the submittal shall remain with the Contractor.
- (2) The said shop drawing and transmittal shall be submitted at a time sufficiently early, to allow review of the same by the Engineer and to accommodate the rate of construction progress required under the contract. The contractor shall submit print copies of shop drawings with transmittal forms, and copies of brochures with transmittal forms, as required by the Engineer.
- (3) Any shop drawings and samples, submitted not accompanied by transmittal forms or where all applicable items on the forms are not completed will be returned for resubmittal. The Engineer who will check and evaluate mentioned shop drawings will retain print copy for his file and return the rest to the Contractor with notation. Returned shop drawings marked "No Exceptions Taken" or "Make Corrections Noted", means formal revision of said drawings will not be required. If it is marked "Amend-Resubmit" or "Rejected-Resubmit", the Contractor shall revise said drawing and shall submit revised drawing to the Consultant.
- (4) The Engineer shall process the submission and indicate the appropriate action on the shop drawings and transmittal forms. Construction of an item shall not be commenced before the Engineer has reviewed the pertinent shop drawing and returned it to the Contractor, marked as mentioned above. Revisions indicated on shop drawing shall be considered as changes necessary to meet the requirements of the contract drawings and specifications, and shall not be taken as the basis of claims for extra work. The Contractor shall have no claim for damages or extension of time due to any

delay, resulting from having Contractors make the required revisions, unless review by the Engineer was delayed beyond reasonable period of time and unless the Contractor can establish that such delay in revision resulted in delay of the project. Re-submittal procedure shall follow the same procedure as the initial submittal.

Construction Photographs

The Contractor shall take photographs during the progress of the work once a month, all taken where directed by the Engineer. At the completion of one project final photographs shall be taken by the Contractor as directed by the Engineer. Two prints of each photograph shall be sent to the Procuring Entity and one print to the Engineer. The photographs shall be neatly labelled, dated, and identified in a little box in the lower right hand corner, showing the date of exposure, project name, location and direction of view. All negatives and/or electronic copies shall be retained by the Contractor until completion of the work at which time they shall become the property of the Procuring Entity.

Cleaning-up

The Contractor shall at all times keep the construction area including storage area used by him free from accumulations of waste material or rubbish. Upon completion of construction, the Contractor Technical Specifications shall leave the work and premises in clean, neat and workmanlike conditions satisfactory to the Procuring Entity.

#### Documents to be submitted

The following documents shall be submitted by the Contractor to the Engineer and Procuring Entity prior to final payment and before issuance of final certificate of payment in accordance with the provisions of the Conditions of Contract.

- (1) The guarantee required by the Conditions of Contract and any other extended guarantees stated in the technical sections of the specifications.
- (2) A set of As-Built drawings shall be submitted showing accurate record of changes or deviations from the contract documents and the shop drawings indicating the work as actually installed. Records shall be arranged in order, in accordance with the various sections of the specifications and properly indexed with certifications of endorsement thereof, that each of the revised print of the drawings and specifications are complete and accurate. Prior to the application for final payment, and as a condition to its approval by the Engineer and the Procuring Entity, the Contractor shall deliver the records, drawings, and specifications.

# II. EXCAVATION

All excavation shall be made to grade indicated in the drawings. The materials to be excavated shall include: any rock, earth and other materials of any nature description encountered in obtaining the indicated lines and grades. No fill or other surcharge loads shall be placed adjacent to any building or structure unless such building or structure is capable of withstanding the additional Loads caused by the fill surcharge.

#### III. BACKFILLING AND COMPACTION

When the concrete poured on the foundations has hardened and can already withstand the pressure resulting from fills, the materials removed from excavations shall be used for backfilling them. The fills and backfills shall be placed in layers not more than 150mm (6") in thickness. Each succeeding layer shall be thoroughly compacted by wetting, tamping and rolling.

### IV. PLAIN AND REINFORCED CONCRETE

# A. General Requirements

#### 1. Acronyms

The following acronyms for applicable standards/publications are referred to in this specification:

- a. ASTM American Society for Testing Materials
- b. ACI American Concrete Institute
- c. AWS American Welding Society
- d. AISC American Institute of Steel Construction

# 2. Standard Specifications and Codes

The work covered by this Section unless otherwise specified or detailed, shall be governed by the Building Code requirements for Reinforced Concrete (ACI – 318), Standard Code for the Arc and Gas Welding Society. The latest edition of all standard specification or codes will be used.

#### 3. Coordination

The concrete work shall coordinated with the work of other trades to allow reasonable time to set sleeves, inserts and other accessories which must be in position before concrete bases.

# 4. Workmanship

The Contractor shall be responsible for any additional cost which may result from concrete surfaces which are not finished to the required profile or elevation.

### 5. Samples

The Contractor shall submit samples of cement and aggregates proposed for use in concrete work approval, enumerating names, sources and description of materials.

# **B. Materials Requirements**

#### 1. Portland Cement

a. Portland cement shall conform to the requirements of ASTM C-150 Type for normal Portland cement; Type III for High Early Strength Portland Cement. Cement shall be any standard commercial brand in 40 kilograms per bag.

# 2. Fine Aggregates

Sand shall be clean, hard, coarse river sand or crushed sand free from injurious amount of clay loam and vegetable matter and shall conform to ASTM C-33 or C-330.

# 3. Coarse Aggregates

Gravel shall be river run gravel or broken stones. The maximum size shall be 1/5 of the nearest dimension between sides of forms of the concrete, or 3/4 of the minimum clear spacing between reinforcing bars, between rebars and forms whichever is smaller.

# 4. Mixing Water

Water used in mixing concrete shall be clean and free from injurious amount of oils, acids, alkali, organic materials or other deleterious substances.

#### 5. Admixture

All air-entraining admixtures if used shall conform to ASTM C-260. Water reducing admixtures, retarding admixtures, and water reducing and accelerating admixtures, if used, shall conform to the requirements of ASTM C-494.

# C. Proportioning of Concrete Mixture

All concrete works for this project shall be undertaken in accordance with the standard specifications for plain and reinforced concrete as approved by the Government.

The following proportions of concrete shall be used for various parts of the building:

1.	Footings and Columns	Class A (1 :2 : 4)
2.	Girders, Beams and Slabs	Class A (1 :2:4)
3.	Septic Vault Cover	Class A (1 :2:4)
4.	Concrete Hollow Block Footings	Class B (1: 2 1/2: 5)
5	Concrete Slab on fill	Class B (1: 2 1/2: 5)

Class A concrete shall be a mixture of 1 part cement, 2 parts fine aggregates and 4 parts coarse aggregates by volume, plus enough water to make the mixture into a pliable paste.

Class B concrete shall be a mixture of 1 part cement, 2 1/2 parts fine aggregates and 5 parts coarse aggregates by volume, plus enough water to make the mixture into a pliable paste.

Class C concrete shall be a mixture of 1 part cement, 3 parts fine aggregates and 6 parts coarse aggregates by volume, plus enough water to make the mixture into a pliable paste.

The fine aggregates for concrete shall consists of natural sand or of inert materials with similar characteristics, having hard, clean and durable grains, free from organic matters or loam.

The coarse aggregates for concrete shall be of crushed rock or durable qualities, or clean and hard gravel. Size of the coarse aggregates to be used shall vary from 200mm (3/4") to 400mm (1 ½").

Concrete slabs on fill shall be poured on a layer of hard gravel fill spread over well-compacted and thoroughly tampered earth fill. Each concrete slab course to be poured shall not be more than one meter wide, and each course shall be poured alternatively to the indicated floor finishes.

# D. Steel Reinforcing Bars

Steel reinforcing bars to be used for this project shall consists of standard deformed structural bars meeting ASTM A-305 specifications.

The steel reinforcements for concrete shall be formed accurately according to sizes of the columns, beams, girders, footings, slab, etc., where they are to be used. They shall be tied together each bar intersection with gauge no. 16 G.I. tie wire or by welding and it shall conform with ASTM A-82.

No steel bars shall be installed unless it is free from rust, scale or other coating which would destroy or reduce the bond with concrete. The reinforcement bars must be positioned such that there is space between the steel at the sides and bottom of the forms.

#### E. Forms

Forms shall conform to the shape, lines and dimensions shown on the drawings. They shall be substantial and designed to resist the pressure and weight of the concrete.

Forms shall be properly tied and braced and shored so as to maintain their position and shape. Forms shall be sufficiently tight and strong to prevent leakage.

Removal of forms or shoring is subject to approval by the Engineer and under no circumstances shall bottom form and shoring be removed until after the members have acquired sufficient strength to support their weight and the load thereon. Forms shall remain in place for a minimum time as follows:

# V. ROOFING

Roofing materials for greenhouse shall be twin wall polycarbonate roofing as shown in the drawing and program of works. It shall use a clear white H-type roof divider and U-type end clip complete sealed with silicon sealant.

# VI. WALL

A specified fine net shall be used for walls of the nursery. A superfine 24 x 24 mesh net shall be used fitted and riveted in the steel frames using aluminum screen frame bars.

# Lot C. Repair of One (1) unit Bodega

NAME OF PROJECT : REPAIR OF ONE (1) UNIT BODEGA

LOCATION

: LGAREC, LA CARLOTA, NEGROS OCCIDENTAL

OWNER

: SUGAR REGULATORY ADMINISTRATION

ABC DURATION : PHP 1,000,000.00 : 90 CALENDAR DAYS

#### SCOPE OF WORK

- 1. Mobilization and Demobilization
- 2. Clearing and grubbing
- 3. Pull-out/removal of post and cyclone wire
- 4. Hauling of materials to site
- 5. Lay-out, excavation of wall and column footing
- 6. Scaffoldings fabrications
- 7. Fabrication and installation of rebars for column footing, wall footing and column.
- 8. Fabrication and installation of wooden forms for column
- 9. Concreting of wall footing, column footing and columns
- 10. Beam rebars fabrication and installation
- 11. Beam forms fabrication and installation
- 12. Concrete pouring on beams
- 13. Setting/laying of 4" CHB with reinforcement
- 14. Plastering works for walls and columns
- 15. Ceiling frames and covers installation
- 16. Electrical lay-out and installation
- 17. Installation of framed doors, windows, decorative blocks
- 18. Fabrications and installations of frames cyclone walls and sliding entrance door
- 19. Curing and clean-up/disposal of garbage after project completion.

NAME OF PROJECT : REPAIR OF ONE (1) UNIT BODEGA

LOCATION : LGAREC, LA CARLOTA CITY, NEG. OCC.
OWNER : SUGAR REGULATORY ADMINISTRATION

SUBJECT : TECHNICAL SPECIFICATIONS

ABC : Php1,000,000.00
DURATION : 90 CALENDAR DAYS

#### I. GENERAL REQUIREMENTS

#### Scope of Work

This section shall include the mobilization and demobilization of Contractor's plant, equipment, materials and employee to the site; compliance with the contract requirements; this section shall include the furnishing of labor, materials, transportation, tools, supplies, plant, equipment and appurtenances to complete satisfactorily the construction of the proposed subproject.

#### Mobilization and Demobilization

The Contractor upon receipt of the Notice to Proceed shall immediately mobilize and transport his plant, equipment, materials and employees to the site and demobilize or remove the same at the completion of subproject.

#### Compliance with Contract Requirements

Control of on Site Construction

Prior to the start of any definable feature of the work, the Contractor must perform the necessary inspection to include as follows:

- (1) Review of Contract Documents to make sure that material, equipment and products have been tested, submitted and approved.
- (2) Physical examination of materials and equipment to assure its conformity to the specifications, plans, shop drawings and other data.
- (3) As soon as the work has been started the Contractor shall conduct initial inspection to check and review the workmanship in compliance with the contract requirements for a particular item of work.
- (4) The Contractor shall perform these inspections on a regular basis to assure continuing compliance with the contract requirements until completion of a particular type of work

# **Preconstruction Meetings**

Prior to the start of construction, Contractor's material men or vendors whose presence is required, must attend preconstruction meetings as directed for the purpose of discussing the execution of work.

#### **Progress Meetings**

Progress meetings shall be called upon by the following for the purpose of discussing the implementation of the work.

(1) When called upon by the Engineer or the Procuring Entity or his representative for the purpose of discussing the execution of work. Contractor's material men or vendors whose presence is necessary or requested must attend progress meetings. Each of such meeting shall be held at the time and place designated by the Engineer or his representative.

Decisions and instructions agreed on these meetings shall be binding and conclusive on the contract. Minutes of this meeting shall be recorded and reasonable number of copies shall be furnished to the Contractor for distribution to various materials men and vendors involved.

(2) The Contractor may also call for a progress meeting for the purpose of coordinating, expediting and scheduling the work. In such meeting Contractor's material men or vendors, whose presence is necessary or requested are required to attend.

# Progress Reports and Construction Logbook

The Contractor shall prepare and submit progress reports to the Engineer weekly and every 30 days for each month from the start of the sub-project's mobilization up to its completion, showing the work completed, work remaining to be done, the status of

construction equipment, labor, and materials at the site and deliveries. Construction logbook shall be available showing actual works in daily basis including other information such as weather conditions, truck delivery, visitors, etc.

#### **Shop Drawings**

The Contractor shall submit and furnish shop drawings and samples accompanied with transmittal forms in accordance with the provision of the Conditions of Contract.

- (1) Transmittal forms shall be filled out in typewritten or ink with no alterations or interlineations unless initialled and dated before submittal. Shop drawings shall be submitted as the same size as the contract drawings when practicable, but in no case it shall exceed dimension of the contract drawings. The Contractor shall make preliminary check of all shop drawings for compliance with the contract documents and he shall stamp each print with statement of compliance with the requirements. The contractor may authorize his supplier to deal directly with the Engineer with regard to shop drawings; however ultimate responsibility for accuracy and completeness in the submittal shall remain with the Contractor.
- (2) The said shop drawing and transmittal shall be submitted at a time sufficiently early, to allow review of the same by the Engineer and to accommodate the rate of construction progress required under the contract. The contractor shall submit print copies of shop drawings with transmittal forms, and copies of brochures with transmittal forms, as required by the Engineer.
- (3) Any shop drawings and samples, submitted not accompanied by transmittal forms or where all applicable items on the forms are not completed will be returned for resubmittal. The Engineer who will check and evaluate mentioned shop drawings will retain print copy for his file and return the rest to the Contractor with notation. Returned shop drawings marked "No Exceptions Taken" or "Make Corrections Noted", means formal revision of said drawings will not be required. If it is marked "Amend-Resubmit" or "Rejected-Resubmit", the Contractor shall revise said drawing and shall submit revised drawing to the Consultant.
- (4) The Engineer shall process the submission and indicate the appropriate action on the shop drawings and transmittal forms. Construction of an item shall not be commenced before the Engineer has reviewed the pertinent shop drawing and returned it to the Contractor, marked as mentioned above. Revisions indicated on shop drawing shall be considered as changes necessary to meet the requirements of the contract drawings and specifications, and shall not be taken as the basis of claims for extra work. The Contractor shall have no claim for damages or extension of time due to any delay, resulting from having Contractors make the required revisions, unless review by the Engineer was delayed beyond reasonable period of time and unless the Contractor can establish that such delay in revision resulted in delay of the project. Re-submittal procedure shall follow the same procedure as the initial submittal.

#### **Construction Photographs**

The Contractor shall take photographs during the progress of the work once a month, all taken where directed by the Engineer. At the completion of one project final photographs shall be taken by the Contractor as directed by the Engineer. Two prints of each photograph shall be sent to the Procuring Entity and one print to the Engineer. The photographs shall be neatly labelled, dated, and identified in a little box in the lower right hand corner, showing the date of exposure, project name, location and direction of view. All negatives and/or electronic copies shall be retained by the Contractor until completion of the work at which time they shall become the property of the Procuring Entity.

# Cleaning-up

The Contractor shall at all times keep the construction area including storage area used by him free from accumulations of waste material or rubbish. Upon completion of construction, the Contractor Technical Specifications shall leave the work and premises in clean, neat and workmanlike conditions satisfactory to the Procuring Entity.

# Documents to be submitted

The following documents shall be submitted by the Contractor to the Engineer and Procuring Entity prior to final payment and before issuance of final certificate of payment

in accordance with the provisions of the Conditions of Contract.

(1) The guarantee required by the Conditions of Contract and any other extended guarantees stated in the technical sections of the specifications.

(2) A set of As-Built drawings shall be submitted showing accurate record of changes or deviations from the contract documents and the shop drawings indicating the work as actually installed. Records shall be arranged in order, in accordance with the various sections of the specifications and properly indexed with certifications of endorsement thereof, that each of the revised print of the drawings and specifications are complete and accurate. Prior to the application for final payment, and as a condition to its approval by the Engineer and the Procuring Entity, the Contractor shall deliver the records, drawings, and specifications.

#### II. EXCAVATION

All excavation shall be made to grade indicated in the drawings. The materials to be excavated shall include: any rock, earth and other materials of any nature description encountered in obtaining the indicated lines and grades. No fill or other surcharge loads shall be placed adjacent to any building or structure unless such building or structure is capable of withstanding the additional Loads caused by the fill surcharge.

#### III. BACKFILLING AND COMPACTION

When the concrete poured on the foundations has hardened and can already withstand the pressure resulting from fills, the materials removed from excavations shall be used for backfilling them. The fills and backfills shall be placed in layers not more than 150mm (6") in thickness. Each succeeding layer shall be thoroughly compacted by wetting, tamping and rolling.

#### IV. PLAIN AND REINFORCED CONCRETE

# A. General Requirements

#### 1. Acronymns

The following acronyms for applicable standards/publications are referred to in this specification:

- a. ASTM American Society for Testing Materials
- b. ACI American Concrete Institute
- c. AWS American Welding Society
- d. AISC American Institute of Steel Construction

#### 2. Standard Specifications and Codes

The work covered by this Section unless otherwise specified or detailed, shall be governed by the Building Code requirements for Reinforced Concrete (ACI – 318), Standard Code for the Arc and Gas Welding Society. The latest edition of all standard specification or codes will be used.

#### 3. Coordination

The concrete work shall coordinated with the work of other trades to allow reasonable time to set sleeves, inserts and other accessories which must be in position before concrete bases.

#### 4. Workmanship

The Contractor shall be responsible for any additional cost which may result from concrete surfaces which are not finished to the required profile or elevation.

#### 5. Samples

The Contractor shall submit samples of cement and aggregates proposed for use in concrete work approval, enumerating names, sources and description of materials.

#### **B. Materials Requirements**

#### 1. Portland Cement

a. Portland cement shall conform to the requirements of ASTM C-150 Type for normal Portland cement; Type III for High Early Strength Portland Cement. Cement shall be any standard commercial brand in 40 kilograms per bag.

### 2. Fine Aggregates

Sand shall be clean, hard, coarse river sand or crushed sand free from injurious amount of clay loam and vegetable matter and shall conform to ASTM C-33 or C-330.

#### 3. Coarse Aggregates

Gravel shall be river run gravel or broken stones. The maximum size shall be 1/5 of the nearest dimension between sides of forms of the concrete, or 3/4 of the minimum clear spacing between reinforcing bars, between rebars and forms whichever is smaller.

#### 4. Mixing Water

Water used in mixing concrete shall be clean and free from injurious amount of oils, acids, alkali, organic materials or other deleterious substances.

#### 5. Admixture

All air-entraining admixtures if used shall conform to ASTM C-260. Water reducing admixtures, retarding admixtures, and water reducing and accelerating admixtures, if used, shall conform to the requirements of ASTM C-494.

#### C. Proportioning of Concrete Mixture

All concrete works for this project shall be undertaken in accordance with the standard specifications for plain and reinforced concrete as approved by the Government.

The following proportions of concrete shall be used for various parts of the building:

1.	Footings and Columns	
2.	Girders, Beams and Slabs	
3.	Septic Vault Cover	
4.	Concrete Hollow Block Footings	
	Concrete Slab on fill	

Class A concrete shall be a mixture of 1 part cement, 2 parts fine aggregates and 4 parts coarse aggregates by volume, plus enough water to make the mixture into a pliable paste.

Class B concrete shall be a mixture of 1 part cement, 2 1/2 parts fine aggregates and 5 parts coarse aggregates by volume, plus enough water to make the mixture into a pliable paste.

Class C concrete shall be a mixture of 1 part cement, 3 parts fine aggregates and 6 parts coarse aggregates by volume, plus enough water to make the mixture into a pliable paste.

The fine aggregates for concrete shall consists of natural sand or of inert materials with similar characteristics, having hard, clean and durable grains, free from organic matters or loam.

The coarse aggregates for concrete shall be of crushed rock or durable qualities, or clean and hard gravel. Size of the coarse aggregates to be used shall vary from 200mm (3/4") to 400mm (1 ½").

Concrete slabs on fill shall be poured on a layer of hard gravel fill spread over well-compacted and thoroughly tampered earth fill. Each concrete slab course to be poured shall not be more than one meter wide, and each course shall be poured alternatively to the indicated floor finishes.

#### D. Steel Reinforcing Bars

Steel reinforcing bars to be used for this project shall consists of standard deformed structural bars meeting ASTM A-305 specifications.

The steel reinforcements for concrete shall be formed accurately according to sizes of the columns, beams, girders, footings, slab, etc., where they are to be used. They shall be tied together each bar intersection with gauge no. 16 G.I. tie wire or by welding and it shall conform with ASTM A-82.

No steel bars shall be installed unless it is free from rust, scale or other coating which would destroy or reduce the bond with concrete. The reinforcement bars must be positioned such that there is space between the steel at the sides and bottom of the forms.

#### E. Forms

Forms shall conform to the shape, lines and dimensions shown on the drawings. They shall be substantial and designed to resist the pressure and weight of the concrete.

Forms shall be properly tied and braced and shored so as to maintain their position and shape. Forms shall be sufficiently tight and strong to prevent leakage.

Removal of forms or shoring is subject to approval by the Engineer and under no circumstances shall bottom form and shoring be removed until after the members have acquired sufficient strength to support their weight and the load thereon. Forms shall remain in place for a minimum time as follows:

Foundation1	days
Walls2	days
Beams and suspended slabs1	4 days

## V. MASONRY

The work covered by this item shall include the following:

- Furnishing of all necessary materials, tools and equipment, and labor necessary to complete the execution of the concrete masonry work as shown on the drawings and herein specified.
- All preparation for masonry work necessary to receive and adjoin other work, including provision for inserts and attachments as noted in the plans and specifications which shall be installed under the terms of this work.

- Furnishing of all reinforcing steel for concrete masonry work and their placement including those not provided for under their section but necessary for prosecution of the work.
- Arranging for the necessary storage space and protection for materials at the job site.
- Providing assistance and facilities for all inspections by the Owner or his authorized representative as required in the course of execution of the work.
- Arranging for furnishing test specimens and samples of materials as may be required.

# **Material Requirements**

The following materials to be used under this section of the specifications shall conform to the masonry standards as indicated:

- 1. Cement to conform with ASTM C-150
- Sand or fine aggregates shall be clear, sharp and well graded and free from injurious amount of dust, lumps, shale, alkali, surface coatings and organic matter.
- 3. Lime: Hydrated lime shall conform with ASTM C-207.
- Quick lime shall conform with ASTM C-5 specifications. Quicklime shall be slaked and then screened through a 16 mesh sleeve.

#### Mortar and grout

All cells of concrete hollow blocks to be laid shall be filled with cement mortar mixture of 1 part cement and 3 parts sand, by volume. The horizontal joints between units shall be provided with 1:3 cement mortar mix at least 10mm thick.

#### Concrete Hollow block size

#### Reinforcing steels

- Minimum requirements for deformed steel bars shall conform to ASTM A-305.
- Wire reinforcement shall also conform with ASTM A-82.
- Reinforcement shall be clean and free from loose, rust, scales and any coating that will reduce bond.
- 4. Schedule of CHB reinforcement shall be as follows:

Block Thickness mm	Horizontal Reinforcement	Vertical Reinforcement
100	10mmØ @ 600mm o.c.	10mmØ @ 600mm o.c.

# **Plastering**

The Contractor shall furnish all cement plaster materials, labor and tools and equipment required in undertaking cement plaster finish as shown on the plans and in accordance with this specification.

Cement plaster finish shall be true to details and plumbed. Finish surface have no visible junction marks where one day's work adjoins the other.

Cement plaster finish shall not be applied directly to the concrete or masonry surface that been coated with bituminous compound and surface that had been painted or previously plastered.

### VI. ROOF AND ROOF FRAMING

All materials to be used must be standard and shall follow the indicated specifications in the drawing and program of works and or as directed by the supervising engineer.

#### VII. ELECTRICAL WORKS

All electrical works shall conform to all requirements of the Philippine Electrical Code and with the rules and regulations of the local utility company.

#### VIII. CEILING WORKS

All materials to be used for ceiling frames and covers must be standard and shall embark the specification listed in the drawing and program of works.

#### IX. DOORS AND WINDOWS

#### A. DOORS

# 1. Entrance Door

Fabricated sliding door with 2" diameter G.I. pipe sched. 40 as frame, cyclone wire gauge #12 as cover and fitted with 10mm diameter deformed steel bar. A set of steel roller shall be fitted for gliding action moving along an embedded angle bar guide.

# 2. Flush Doors

Wooden framed door with complete set of accessories

#### **B. WINDOWS**

### 1. Jalousie Window

Shall be of high quality mirrored glass fitted in an aluminum frames.

#### 2. Decorative Block Windows

A louver design 10" x 12" block shall be used for the decorative block windows.

# Lot D. Repair of Two (2) units Screen House

NAME OF PROJECT

: REPAIR OF TWO (2) UNITS SCREENHOUSE

LOCATION

: LGAREC, LA CARLOTA, NEGROS OCCIDENTAL

OWNER

: SUGAR REGULATORY ADMINISTRATION

ABC

: PHP 800,000.00

DURATION

: 90 CALENDAR DAYS

### SCOPE OF WORK

- 1. Mobilization and Demobilization;
- 2. Scaffolding fabrications and other supports;
- 3. Clearing, lay-out, removal of existing screen sidings, screen frames, and other fittings;
- 4. Cleaning, brushing and rust removal on steel frames;
- 5. Painting of steel frames;
- 6. Installations of net sidings and fittings;
- 7. Removal/dismantling of deadbolt locks;
- 8. Installation of new deadbolt locks and its accessories;
- 9. Installation of automated micro-irrigation system;
- 10. Micro-irrigation system testing;
- 11. Mortar capping/roughing on partially damage concrete pedestals;
- 12. Project area clearing after work completion.

NAME OF PROJECT : REPAIR OF TWO (2) UNITS SCREENHOUSE

LOCATION OWNER

: LGAREC, LA CARLOTA CITY, NEG. OCC. : SUGAR REGULATORY ADMINISTRATION

SUBJECT

: TECHNICAL SPECIFICATIONS

ABC

: Php 800,000.00

DURATION

: 90 CALENDAR DAYS

### I. GENERAL REQUIREMENTS

# Scope of Work

This section shall include the mobilization and demobilization of Contractor's plant, equipment, materials and employee to the site; compliance with the contract requirements; this section shall include the furnishing of labor, materials, transportation, tools, supplies, plant, equipment and appurtenances to complete satisfactorily the construction of the proposed subproject.

#### Mobilization and Demobilization

The Contractor upon receipt of the Notice to Proceed shall immediately mobilize and transport his plant, equipment, materials and employees to the site and demobilize or remove the same at the completion of subproject.

# Compliance with Contract Requirements

Control of on Site Construction

Prior to the start of any definable feature of the work, the Contractor must perform the necessary inspection to include as follows:

- (1) Review of Contract Documents to make sure that material, equipment and products have been tested, submitted and approved.
- (2) Physical examination of materials and equipment to assure its conformity to the specifications, plans, shop drawings and other data.
- (3) As soon as the work has been started the Contractor shall conduct initial inspection to check and review the workmanship in compliance with the contract requirements for a particular item of work.
- (4) The Contractor shall perform these inspections on a regular basis to assure continuing compliance with the contract requirements until completion of a particular type of work

#### **Preconstruction Meetings**

Prior to the start of construction, Contractor's material men or vendors whose presence is required, must attend preconstruction meetings as directed for the purpose of discussing the execution of work.

# **Progress Meetings**

Progress meetings shall be called upon by the following for the purpose of discussing the implementation of the work.

(1) When called upon by the Engineer or the Procuring Entity or his representative for the purpose of discussing the execution of work. Contractor's material men or vendors whose presence is necessary or requested must attend progress meetings. Each of such meeting shall be held at the time and place designated by the Engineer or his representative.

Decisions and instructions agreed on these meetings shall be binding and conclusive on the contract. Minutes of this meeting shall be recorded and reasonable number of copies shall be furnished to the Contractor for distribution to various materials men and vendors involved.

(2) The Contractor may also call for a progress meeting for the purpose of coordinating, expediting and scheduling the work. In such meeting Contractor's material men or vendors, whose presence is necessary or requested are required to attend.

# **Progress Reports and Construction Logbook**

The Contractor shall prepare and submit progress reports to the Engineer weekly and every 30 days for each month from the start of the sub-project's mobilization up to its completion, showing the work completed, work remaining to be done, the status of construction equipment, labor, and materials at the site and deliveries. Construction logbook shall be available showing actual works in daily basis including other information such as weather conditions, truck delivery, visitors, etc.

# **Shop Drawings**

The Contractor shall submit and furnish shop drawings and samples accompanied with transmittal forms in accordance with the provision of the Conditions of Contract.

- (1) Transmittal forms shall be filled out in typewritten or ink with no alterations or interlineations unless initialled and dated before submittal. Shop drawings shall be submitted as the same size as the contract drawings when practicable, but in no case it shall exceed dimension of the contract drawings. The Contractor shall make preliminary check of all shop drawings for compliance with the contract documents and he shall stamp each print with statement of compliance with the requirements. The contractor may authorize his supplier to deal directly with the Engineer with regard to shop drawings; however ultimate responsibility for accuracy and completeness in the submittal shall remain with the Contractor.
- (2) The said shop drawing and transmittal shall be submitted at a time sufficiently early, to allow review of the same by the Engineer and to accommodate the rate of construction progress required under the contract. The contractor shall submit print copies of shop drawings with transmittal forms, and copies of brochures with transmittal forms, as required by the Engineer.
- (3) Any shop drawings and samples, submitted not accompanied by transmittal forms or where all applicable items on the forms are not completed will be returned for resubmittal. The Engineer who will check and evaluate mentioned shop drawings will retain print copy for his file and return the rest to the Contractor with notation. Returned shop drawings marked "No Exceptions Taken" or "Make Corrections Noted", means formal revision of said drawings will not be required. If it is marked "Amend-Resubmit" or "Rejected-Resubmit", the Contractor shall revise said drawing and shall submit revised drawing to the Consultant.
- (4) The Engineer shall process the submission and indicate the appropriate action on the shop drawings and transmittal forms. Construction of an item shall not be commenced before the Engineer has reviewed the pertinent shop drawing and returned it to the Contractor, marked as mentioned above. Revisions indicated on shop drawing shall be considered as changes necessary to meet the requirements of the contract drawings and specifications, and shall not be taken as the basis of claims for extra work. The Contractor shall have no claim for damages or extension of time due to any

delay, resulting from having Contractors make the required revisions, unless review by the Engineer was delayed beyond reasonable period of time and unless the Contractor can establish that such delay in revision resulted in delay of the project. Re-submittal procedure shall follow the same procedure as the initial submittal.

# Construction Photographs

The Contractor shall take photographs during the progress of the work once a month, all taken where directed by the Engineer. At the completion of one project final photographs shall be taken by the Contractor as directed by the Engineer. Two prints of each photograph shall be sent to the Procuring Entity and one print to the Engineer. The photographs shall be neatly labelled, dated, and identified in a little box in the lower right hand corner, showing the date of exposure, project name, location and direction of view. All negatives and/or electronic copies shall be retained by the Contractor until completion of the work at which time they shall become the property of the Procuring Entity.

# Cleaning-up

The Contractor shall at all times keep the construction area including storage area used by him free from accumulations of waste material or rubbish. Upon completion of construction, the Contractor Technical Specifications shall leave the work and premises in clean, neat and workmanlike conditions satisfactory to the Procuring Entity.

#### Documents to be submitted

The following documents shall be submitted by the Contractor to the Engineer and Procuring Entity prior to final payment and before issuance of final certificate of payment in accordance with the provisions of the Conditions of Contract.

- (1) The guarantee required by the Conditions of Contract and any other extended guarantees stated in the technical sections of the specifications.
- (2) A set of As-Built drawings shall be submitted showing accurate record of changes or deviations from the contract documents and the shop drawings indicating the work as actually installed. Records shall be arranged in order, in accordance with the various sections of the specifications and properly indexed with certifications of endorsement thereof, that each of the revised print of the drawings and specifications are complete and accurate. Prior to the application for final payment, and as a condition to its approval by the Engineer and the Procuring Entity, the Contractor shall deliver the records, drawings, and specifications.

# II. EXCAVATION

All excavation shall be made to grade indicated in the drawings. The materials to be excavated shall include: any rock, earth and other materials of any nature description encountered in obtaining the indicated lines and grades. No fill or other surcharge loads shall be placed adjacent to any building or structure unless such building or structure is capable of withstanding the additional Loads caused by the fill surcharge.

#### III. BACKFILLING AND COMPACTION

When the concrete poured on the foundations has hardened and can already withstand the pressure resulting from fills, the materials removed from excavations shall be used for backfilling them. The fills and backfills shall be placed in layers not more than 150mm (6") in thickness. Each succeeding layer shall be thoroughly compacted by wetting, tamping and rolling.

### IV. PLAIN AND REINFORCED CONCRETE

# A. General Requirements

#### 1. Acronyms

The following acronyms for applicable standards/publications are referred to in this specification:

- a. ASTM American Society for Testing Materials
- b. ACI American Concrete Institute
- c. AWS American Welding Society
- d. AISC American Institute of Steel Construction

# 2. Standard Specifications and Codes

The work covered by this Section unless otherwise specified or detailed, shall be governed by the Building Code requirements for Reinforced Concrete (ACI – 318), Standard Code for the Arc and Gas Welding Society. The latest edition of all standard specification or codes will be used.

#### 3. Coordination

The concrete work shall coordinated with the work of other trades to allow reasonable time to set sleeves, inserts and other accessories which must be in position before concrete bases.

#### 4. Workmanship

The Contractor shall be responsible for any additional cost which may result from concrete surfaces which are not finished to the required profile or elevation.

# 5. Samples

The Contractor shall submit samples of cement and aggregates proposed for use in concrete work approval, enumerating names, sources and description of materials.

# **B. Materials Requirements**

#### 1. Portland Cement

a. Portland cement shall conform to the requirements of ASTM C-150 Type for normal Portland cement; Type III for High Early Strength Portland Cement. Cement shall be any standard commercial brand in 40 kilograms per bag.

# 2. Fine Aggregates

Sand shall be clean, hard, coarse river sand or crushed sand free from injurious amount of clay loam and vegetable matter and shall conform to ASTM C-33 or C-330.

# 3. Coarse Aggregates

Gravel shall be river run gravel or broken stones. The maximum size shall be 1/5 of the nearest dimension between sides of forms of the concrete, or ¾ of the minimum clear spacing between reinforcing bars, between rebars and forms whichever is smaller.

# 4. Mixing Water

Water used in mixing concrete shall be clean and free from injurious amount of oils, acids, alkali, organic materials or other deleterious substances.

#### 5. Admixture

All air-entraining admixtures if used shall conform to ASTM C-260. Water reducing admixtures, retarding admixtures, and water reducing and accelerating admixtures, if used, shall conform to the requirements of ASTM C-494.

# C. Proportioning of Concrete Mixture

All concrete works for this project shall be undertaken in accordance with the standard specifications for plain and reinforced concrete as approved by the Government.

The following proportions of concrete shall be used for various parts of the building:

1.	Footings and Columns	Class /	4 (1	:2:4)	
2.	Girders, Beams and Slabs	.Class	A (1	:2:4)	
3.	Septic Vault Cover	.Class	A (1	:2:4)	
4.	Concrete Hollow Block Footings	.Class	B (1:	2 1/2:5)	
5.	Concrete Slab on fill	.Class	B (1:	2 1/2:5)	

Class A concrete shall be a mixture of 1 part cement, 2 parts fine aggregates and 4 parts coarse aggregates by volume, plus enough water to make the mixture into a pliable paste.

Class B concrete shall be a mixture of 1 part cement, 2 1/2 parts fine aggregates and 5 parts coarse aggregates by volume, plus enough water to make the mixture into a pliable paste.

Class C concrete shall be a mixture of 1 part cement, 3 parts fine aggregates and 6 parts coarse aggregates by volume, plus enough water to make the mixture into a pliable paste.

The fine aggregates for concrete shall consists of natural sand or of inert materials with similar characteristics, having hard, clean and durable grains, free from organic matters or loam.

The coarse aggregates for concrete shall be of crushed rock or durable qualities, or clean and hard gravel. Size of the coarse aggregates to be used shall vary from 200mm (3/4") to 400mm (1 ½").

Concrete slabs on fill shall be poured on a layer of hard gravel fill spread over well-compacted and thoroughly tampered earth fill. Each concrete slab course to be poured shall not be more than one meter wide, and each course shall be poured alternatively to the indicated floor finishes.

# D. Steel Reinforcing Bars

Steel reinforcing bars to be used for this project shall consists of standard deformed structural bars meeting ASTM A-305 specifications.

The steel reinforcements for concrete shall be formed accurately according to sizes of the columns, beams, girders, footings, slab, etc., where they are to be used. They shall be tied together each bar intersection with gauge no. 16 G.I. tie wire or by welding and it shall conform with ASTM A-82.

No steel bars shall be installed unless it is free from rust, scale or other coating which would destroy or reduce the bond with concrete. The reinforcement bars must be positioned such that there is space between the steel at the sides and bottom of the forms.

#### E. Forms

Forms shall conform to the shape, lines and dimensions shown on the drawings. They shall be substantial and designed to resist the pressure and weight of the concrete.

Forms shall be properly tied and braced and shored so as to maintain their position and shape. Forms shall be sufficiently tight and strong to prevent leakage.

Removal of forms or shoring is subject to approval by the Engineer and under no circumstances shall bottom form and shoring be removed until after the members have acquired sufficient strength to support their weight and the load thereon. Forms shall remain in place for a minimum time as follows:

#### V. WALL

A specified fine net shall be used for walls of the nursery. A superfine 24 x 24 mesh net shall be used fitted and riveted in the steel frames using aluminum screen frame bars.

#### VI. MICRO-IRRIGATION SYSTEM INSTALLATION

The micro-irrigation system must be automated; a complete set of single phase electric water pump(1.5Hp), pressure tank(at least 100 li capacity, stainless steel, 125 psi or higher working pressure), automation controller/timer (4 stations, wifi compatible, outdoor, heavy duty), solenoid control valve-4 units(24V, AC,1" manual flow), air pressure release valve, filter(130 micron, 4cu.m. per hour capacity or higher), micro-sprinklers/misters (20pcs, 80 LpH or higher x 3m WD @ 2bars), adopters, HDPE/PE pipe main 1"ø and distribution lines 1/2"ø, suspended stands, coupling, tee, elbow, reducers and all other fittings and supports. All materials, parts and accessories must be of high quality.

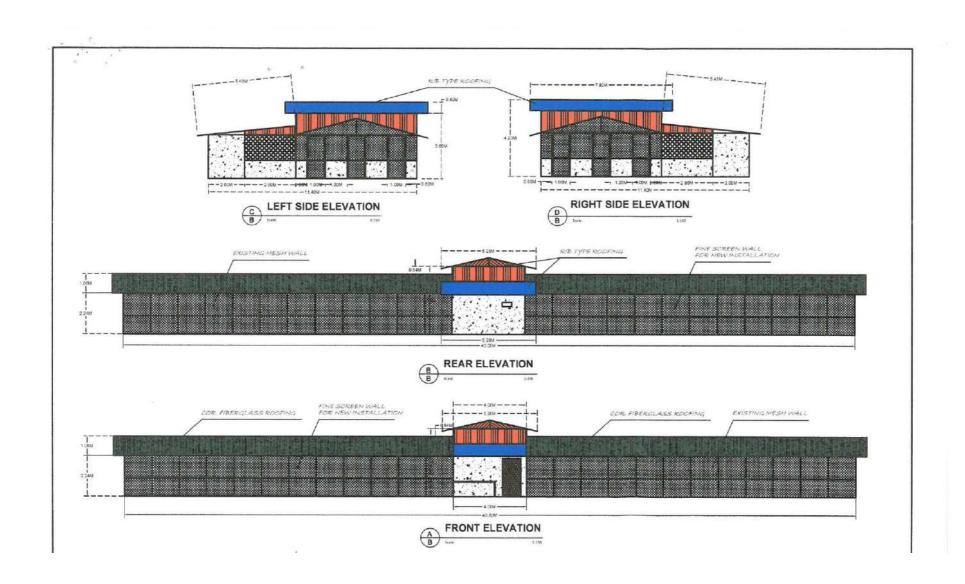
# Additional Requirements:

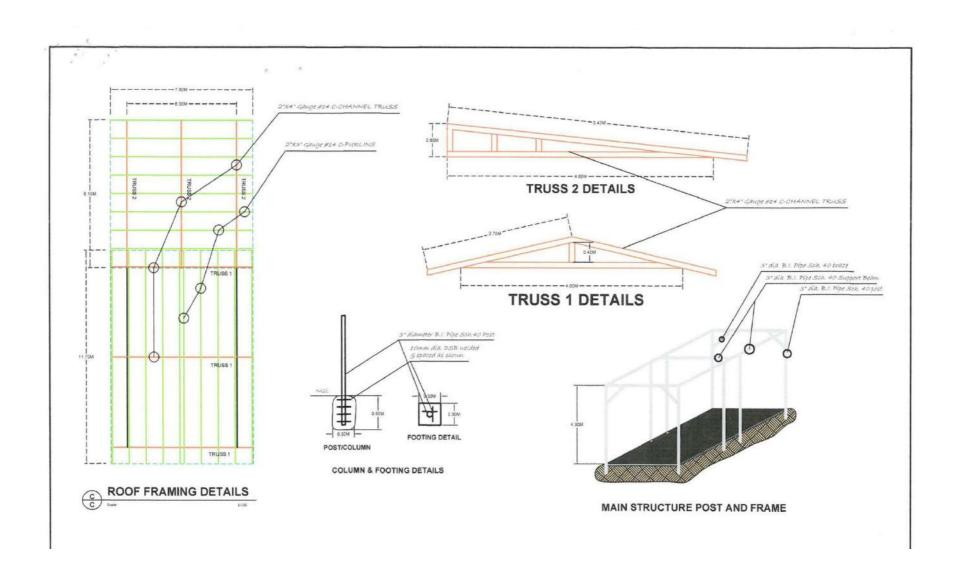
Bidders are required to submit three (3) additional hard copies of the first and second components of their Bid/s.

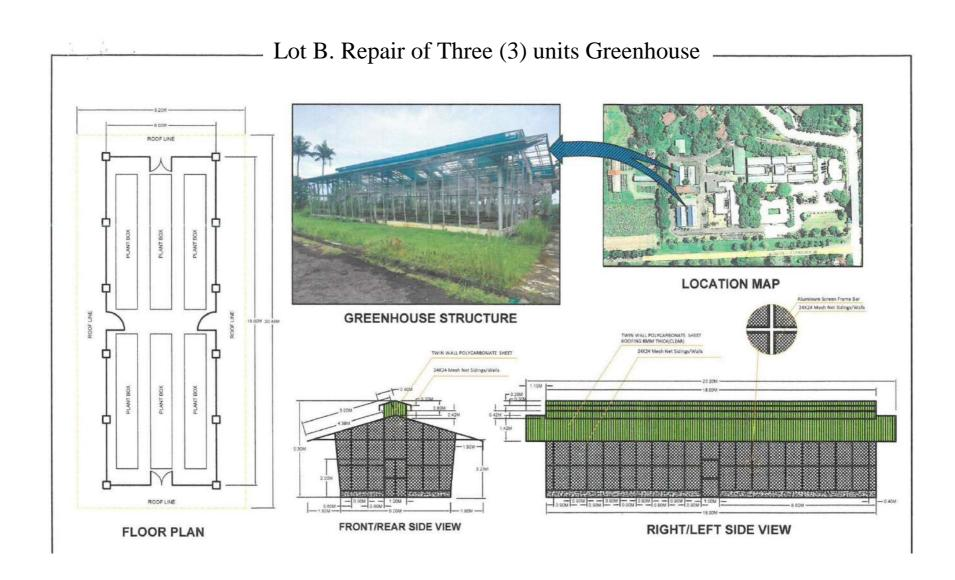
Bidders are required to put tabs with proper labeling in all documents to be submitted with the same number as indicated in the Checklist of Technical and Financial Document, in order to facilitate efficiency in evaluating all the documents.

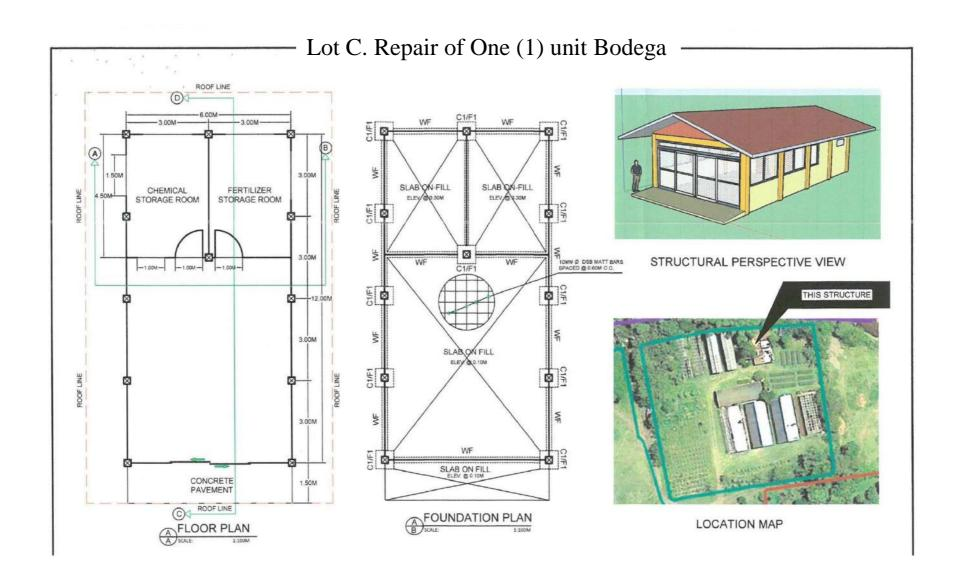
# Section VII. Drawings

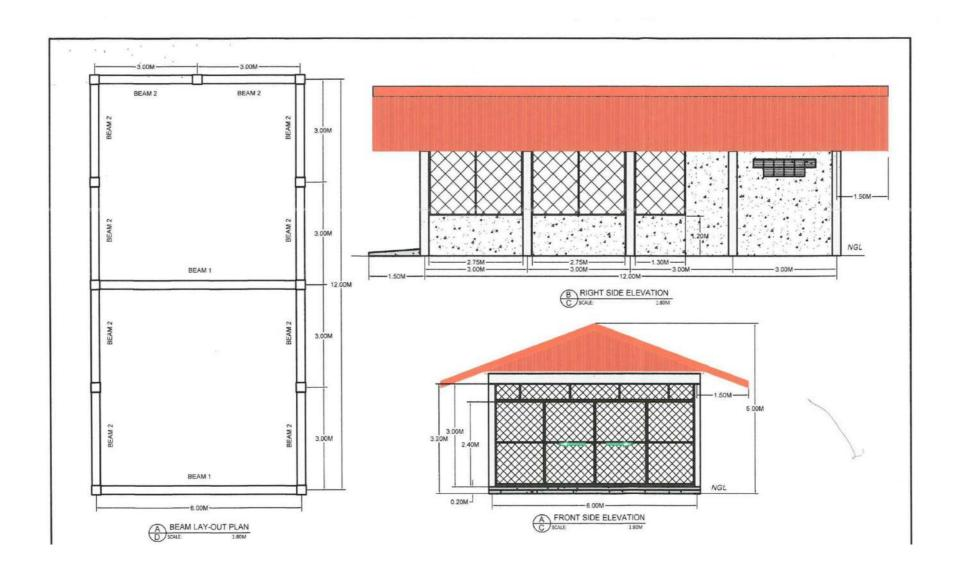
Lot A. Rehabilitation of Micro-Propagation Nursery THIS SITE/STRUCTURE ROOFLINE LOCATION PLAN MICRO-NURSERY BUILDING ROOF LINE CONCRETE DECK FOOTWALK FOOTWALK HARVESTING AREA CONCRETE DECK CONCRETE DECK FOOTWALK FOOTWALK CONCRETE DECK CONCRETE DECK FOOTWALK FOOTWALK CONCRETE DECK CONCRETE DECK ROOF LINE



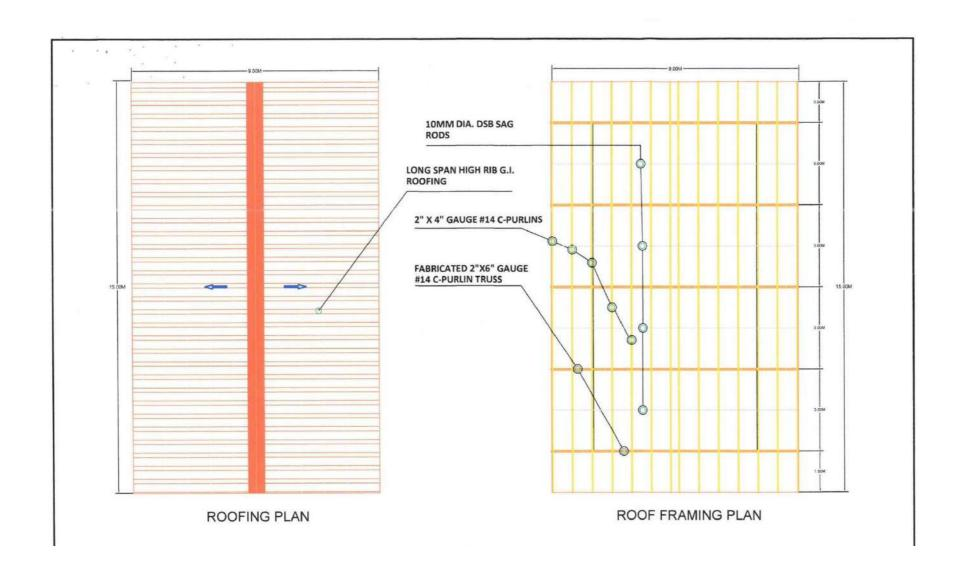


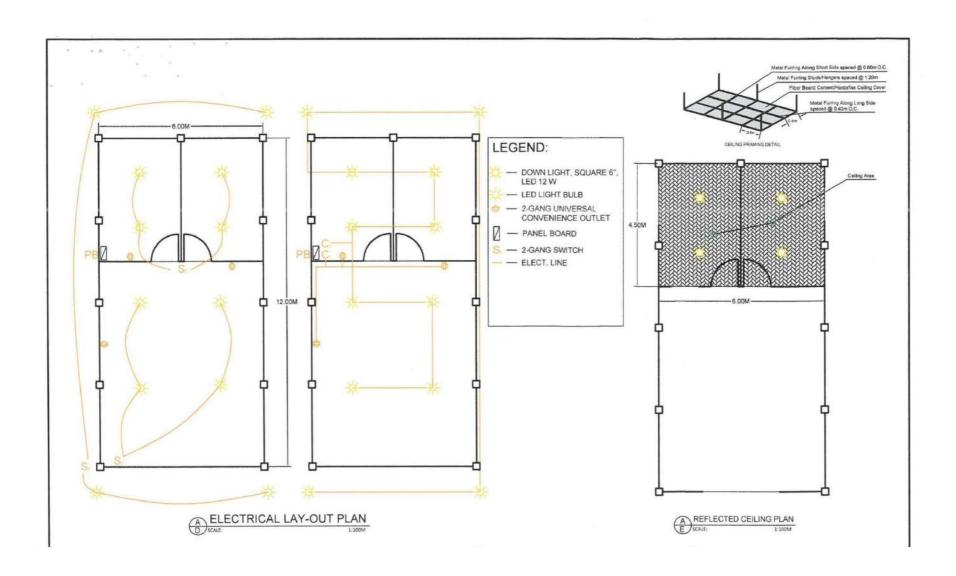


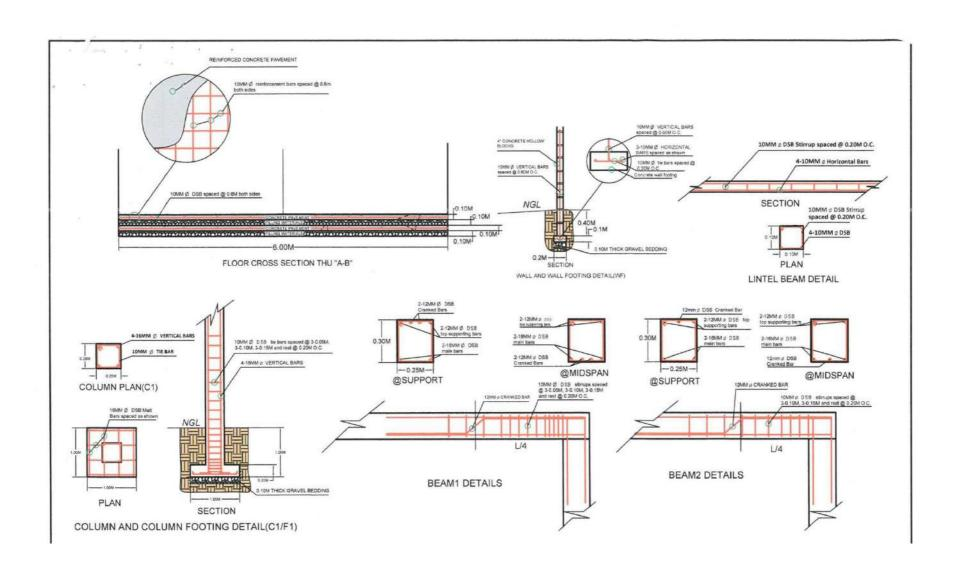


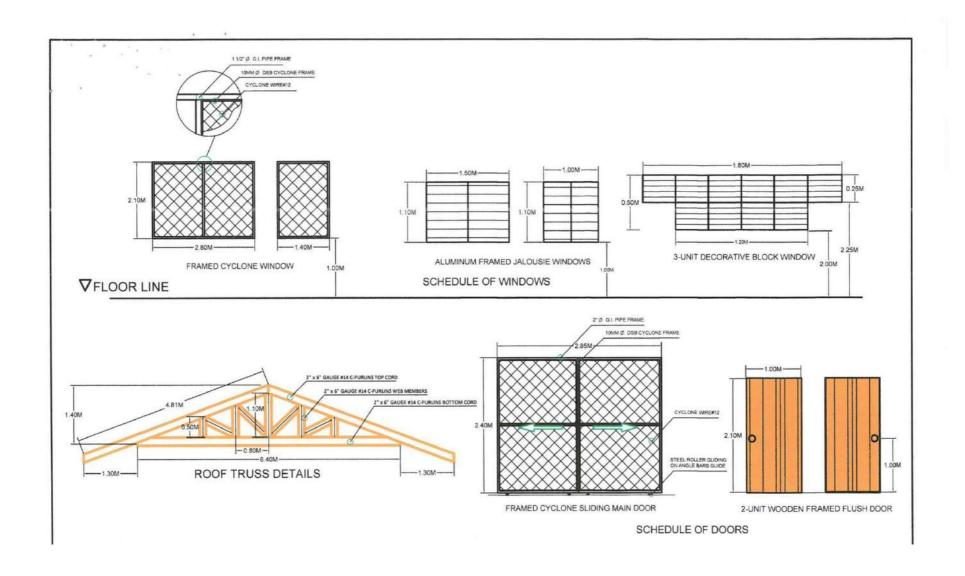




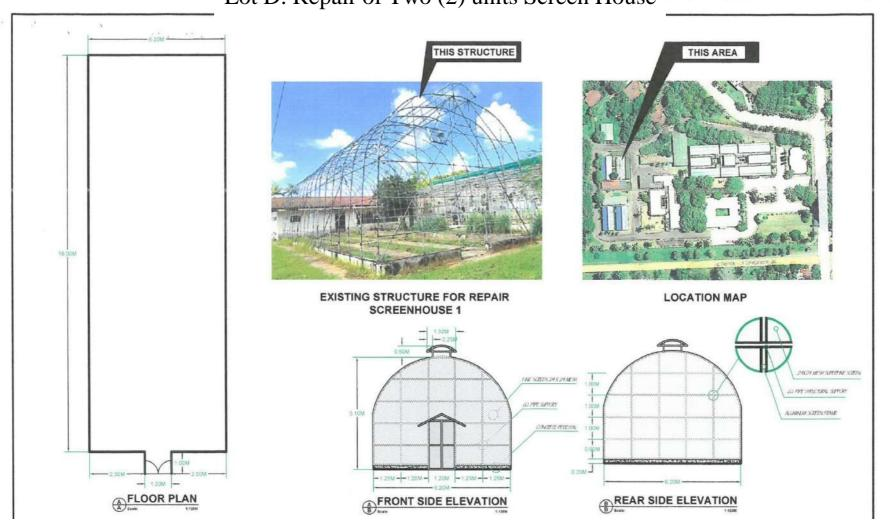


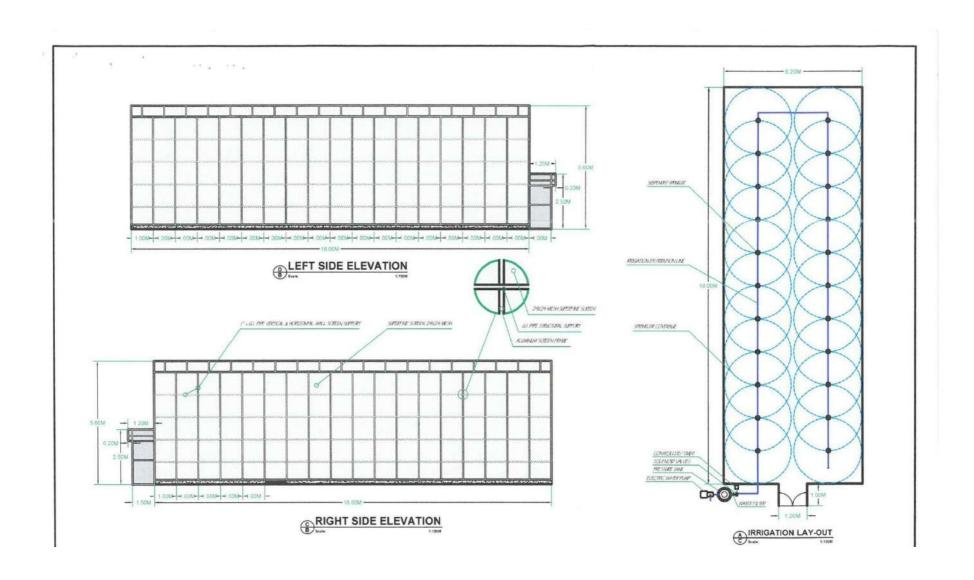


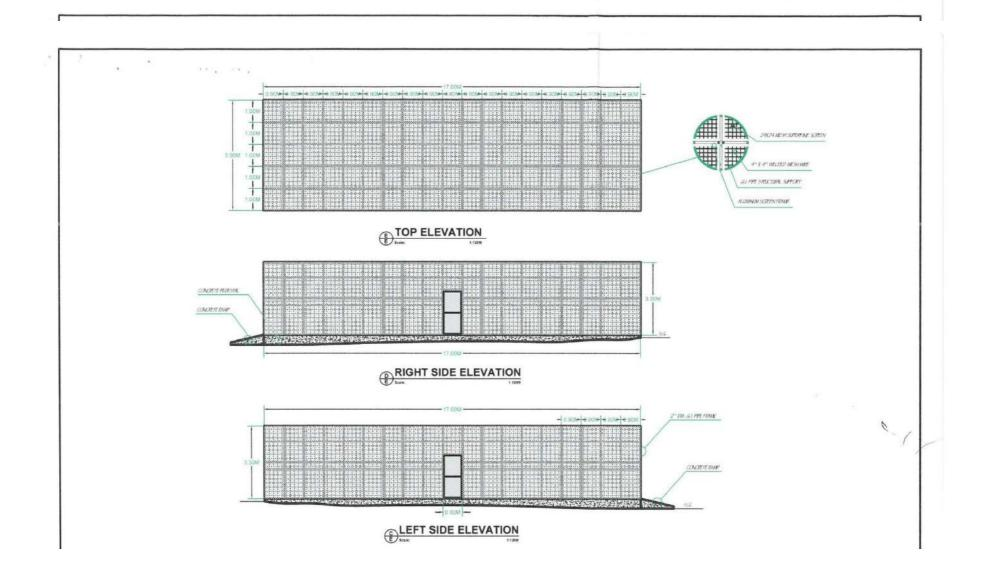




Lot D. Repair of Two (2) units Screen House







## Section VIII. Bill of Quantities

## **Notes on the Bill of Quantities**

#### **Objectives**

The objectives of the Bill of Quantities are:

- a. to provide sufficient information on the quantities of Works to be performed to enable Bids to be prepared efficiently and accurately; and
- b. when a Contract has been entered into, to provide a priced Bill of Quantities for use in the periodic valuation of Works executed.

In order to attain these objectives, Works should be itemized in the Bill of Quantities in sufficient detail to distinguish between the different classes of Works, or between Works of the same nature carried out in different locations or in other circumstances which may give rise to different considerations of cost. Consistent with these requirements, the layout and content of the Bill of Quantities should be as simple and brief as possible.

#### **Daywork Schedule**

A Daywork Schedule should be included only if the probability of unforeseen work, outside the items included in the Bill of Quantities, is high. To facilitate checking by the Entity of the realism of rates quoted by the Bidders, the Daywork Schedule should normally comprise the following:

- a. A list of the various classes of labor, materials, and Constructional Plant for which basic daywork rates or prices are to be inserted by the Bidder, together with a statement of the conditions under which the Contractor will be paid for work executed on a daywork basis.
- b. Nominal quantities for each item of Daywork, to be priced by each Bidder at Daywork rates as Bid. The rate to be entered by the Bidder against each basic Daywork item should include the Contractor's profit, overheads, supervision, and other charges.

#### **Provisional Sums**

A general provision for physical contingencies (quantity overruns) may be made by including a provisional sum in the Summary Bill of Quantities. Similarly, a contingency allowance for possible price increases should be provided as a provisional sum in the Summary Bill of Quantities. The inclusion of such provisional sums often facilitates budgetary approval by avoiding the need to request periodic supplementary approvals as the future need arises. Where such provisional sums or contingency allowances are used, the SCC should state the manner in which they will be used, and under whose authority (usually the Procuring Entity's Representative's).

The estimated cost of specialized work to be carried out, or of special goods to be supplied, by other contractors should be indicated in the relevant part of the Bill of Quantities as a particular provisional sum with an appropriate brief description. A separate procurement procedure is normally carried out by the Procuring Entity to select such specialized contractors. To provide an element of competition among the Bidders in respect of any facilities, amenities, attendance, etc., to be provided by the successful Bidder as prime Contractor for the use and convenience of the specialist contractors, each related provisional sum should be followed by an item in the Bill of Quantities inviting the Bidder to quote a sum for such amenities, facilities, attendance, etc.

#### **Signature Box**

A signature box shall be added at the bottom of each page of the Bill of Quantities where the authorized representative of the Bidder shall affix his signature. Failure of the authorized representative to sign each and every page of the Bill of Quantities shall be a cause for rejection of his bid.

These Notes for Preparing a Bill of Quantities are intended only as information for the Procuring Entity or the person drafting the Bidding Documents. They should not be included in the final documents.

# Lot A. Rehabilitation of Micro-Propagation Nursery

Project Title : REHABILITATION OF MICRO-PROPAGATION NURSERY

ABC : Php 500,000.00

Location : LGAREC, La Carlota City, Negros Occidental

Completion Period : 90 Calendar Days

Item/Description	Qty.	Unit	Unit Cost	Amount
A. Mobilization and Demobilization	1.00	lot		
B. Clearing, roof plastic roofing removal, removal of				
G.I. sheet roofing and other demolition works	1.00	lot		
C. Excavation, Concrete and Masonry Works	1.00	lot		
D. Roof Framing and Roofing Works	1.00	lot		
E. Wall	1.00	lot		
F. Posts and Metal Framing	1.00	lot		
GRAND TOTAL COST OF PROJECT		Р		
SAY, ABC		Р		

Project Title ABC : REHABILITATION OF MICRO-PROPAGATION NURSERY

: Php 500,000.00

Location : LGAREC, La Carlota City, Negros Occidental Completion Period : 90 Calendar Days

					Direct	Cost	T. (.)		Indirect Cost		T. (.)	T. (.)	112	٦
Item No.	Work Description	Qty.	Unit	Rate	Materials	Labor	Total Direct Cost	осм	Contractor's Profit	VAT	Total Indirect Cost	Total Amount	Unit Cost	
1	2	3	4	5	6	7	8	9	10	11	12	13	14	
					(5X3)	(40% of 6)	(6+7)	(10% of 8)	(10% of 8)	(7% of 8)	(9+10+11)	(8+12)	(13/3)	٦
A.	Mobilization and Demobilization	1.00	lot											
	Sub-Total					-	-	-	-	-	-	-	-	/lo
В.	Clearing, roof plastic roofing removal, removal of GI sheet	1.00	lot											
	roofing and other demolition works	1.00	lot											
	Sub-Total					-	-	-	-	-	-	-	-	/lo
C.	Excavation, Concrete and Masonry Works	1.00	lot											٦
	Excavation	1.00	lot											
	Portland Cement	10.00	bags											
	Washed Sand		cu.m.											
	Gravel	1.00	cu.m.	1										
	Sub-Total Sub-Total				-	-	-	-	-	-	-	-	-	/lo
D.	Roof Framing and Roofing Works	1.000	lot											7
	C-Purlins, 2" x 4" #14, G.I.	14.00	length	1										
	C-Purlins, 2" x 3" #14, G.I.	21.00	length											
	Metal Primer	2.00												
	Enamel Paint		gals											
	Paint Thinner	1.00	gals											
	Fiberglass Corrogated Roofing, 0.8MM thick x 8ft	176.00												
	Ridge Roll(Bended Plain Sheet), 0.4mm thick	4.00												
	*Rib Type Roofing, 9ft (Re-use pull-out from CRB#3 Building)	34.00												
	Metal Screw	6.00												
	Rough Lumber, 2" x 2" x 8'		length											
	#16 G.I. Tie wire		kgs.											
	Assorted CWNails	2.00												
	Sub-Total	2.00	ngs.		-	_	-	_	-	-	_	-	-	/lot
E.	Wall	1.000	lot			_								_ /
	Fine Mesh Net-24, 12' X 24'	5.00												
	Aluminum Bar, 1/2" x 6m		length											
	Aluminum bar, 1/2 x om	34.00	lengin											
	*Rib Type G.I. Sheet, 2.75ft (Re-use pull-out from CRB#3 Building)	24.00	sht											
	1 1	4.00	L											
	Blind Rivets	4.00	DOX											_ "
_	Sub-Total	4.000	la4		-	-	-	-	-	-	-	-	-	/lot
	Posts and Metal Framing	1.000		1										
	B.I. Pipe, 3" dia. X 6m, sch. 40	14.00		1										
	Deform Steel Bar, 10mm x 6m	2.00	-	1										
	Welding Rod	7.00	box	1										
	Cuting Disc, 14" dia.	4.00		1										
	Cuting Disc, 4" dia.	2.00	box											_
	Sub-Total Sub-Total				-	-	-	-	-	-	-	-	-	/lot
	TOTAL ESTIMATED PROJECT COST				-	-	-	-	-	-	-	-	-	

# Lot B. Repair of Three (3) units Greenhouse

**Project Title** : REPAIR OF 3 UNITS GREENHOUSE

ABC 1,500,000.00

Location : LGAREC, La Carlota City, Negros Occidental
Completion Period : 90 Calendar Days

Item/Description	Qty.	Unit	Unit Cost	Amount
A. Mobilization and Demobilization	1.00	lot		
B. Clearing,polycarbonate roofing removal, screen wall/sidings and fittings removal and other demolition	1.00	lot	-	-
C. Roofing Works	1.00	lot	-	-
D. Sidings/walls, Screen Framing and Doors	1.00	lot	-	-
E. Painting Works	1.00	lot	-	-
F. Concrete Works (Concrete Capping/Wrapping on plant boxes)	1.00	lot	-	-
GRAND TOTAL COST OF PROJECT		Р		-
SAY, ABC		Р		

Project Title : REPAIR OF 3 UNITS GREENHOUSE
ABC : Php 1,500,000.00
Location : LGAREC, La Carlota City, Negros Occidental
Completion Period : 90 Calendar Days

Item			1		Direct	Cost	Total	I	Indirect Cost		Total	Total	Unit	
No.	Work Description	Qty.	Unit	Rate	Materials	Labor	Direct Cost	осм	Contractor's Profit	VAT	Indirect Cost	Amount	Cost	
1	2	3	4	5	6	7	8	9	10	11	12	13	14	1
					(5X3)	(40% of 6)	(6+7)	(10% of 8)	(10% of 8)	(7% of 8)	(9+10+11)	(8+12)	(13/3)	1
A.	Mobilization and Demobilization	1.00	lot											1
	Sub-Total					-	-	-	-	-	-	-	-	/lot
В.	Clearing,polycarbonate roofing removal, screen wall/sidings	1.00	lot											1
	and fittings removal and other demolition works	1.00	lot											
	Sub-Total					-	-	-	-	-	-		-	/lot
C.	Roofing Works	1.000	lot											1
	Polycarbonate Roofing, twin wall, 6 mm, clear(white)	732.00												
	Polycarbonate Plastic Divider(H-Type), clear, 6mm	228.00	lgth											
	Polycarbonate Plastic End Clip(U-Type), clear, 6mm	54.00	lgth											
	Rough Lumber, 2 " X 2" x 8'	150.00	pcs											1
	Silicon Sealant	30.00	bottles											
	Silicon Sealant Gun	9.00	unit											
	Metal Screw, 1 3/2"	15.00	box											
	#16 G.I. Tie wire	3.00	kgs.											
	Assorted CWNails	5.00												
	Sub-Total Sub-Total				-	-	-	-	-	-	-		-	/lot
D.	Sidings/walls, Screen Framing and Doors	1.000	lot											1
	Superfine Mesh Net 24 X 24 X 3.6m X 100m	4.00	roll											
	Aluminum Screen Frame Bar, 1/2" x 6m, double canal	290.00	length											
	Cutting Disc, 4"	6.00	box											
	Door Locks(Deadbolts), complete with accessories	12.00	set											
	Blind Revits	15.00												
	Sub-Total Sub-Total				-	-	-	-	-	-	-		-	/lot
E.	Painting Works	1.000	lot											1
	Brushing, cleaning, and rust removal on metal frames and supports	1.000	lot											
	Metal Primer	45.00												
	Enamel Paint, Aluminum	45.00												
	Paint Thinner	15.00												
	Pain Brush. 2"	18.00												
	Baby Roller with pan	9.00												
	Steel Brush	18.00	1											
	Sub-Total	. 5.50			_	_	_	_	_	_	-	-	_	/lot
	Concrete Works (Concrete Capping/Wrapping on plant boxes)	1.000	lot											1
	Chipping, cleaning broken concrete plant boxes	1.00	1											
	Portland Cement	5.00												
	Fined Sand		cu.m.											
	Sub-Total	0.50	5 d.iii.		-	_	_	-	-	-	_	-	_	/lot
	TOTAL ESTIMATED PROJECT COS	Т			_	_	_	_	_		_	_	_	<u></u>

# Lot C. Repair of One (1) unit Bodega

Project Title : REPAIR OF ONE (1) UNIT BODEGA

ABC : Php 1,000,000.00

ABC : Php 1,000,000.00

Location : LGAREC, La Carlota City, Negros Occidental

Completion Period : 90 Calendar Days

Item/Description	Qty.	Unit	Unit Cost	Amount
A. Mobilization and Demobilization	1.00	lot	-	-
B. Removal/Demolition/Clearing Works	1.00	lot	-	-
C. Excavation and Backfilling Works	1.00	lot	-	-
D. Concrete and Masonry Works including reinforcement and plastering(Smooth Finish)	1.00	lot	-	-
E. Roof Framing and Roofing Works	1.00	lot	-	-
F. Ceiling Works	1.00	lot	-	-
G. Doors and Windows	1.00	lot	-	-
H. Electrical Works	1.00	lot	-	-
GRAND TOTAL COST OF PROJECT		Р		-
SAY, ABC		Р		

Project Title

ABĆ

: REPAIR OF ONE (1) UNIT BODEGA : Php 1,000,000.00 : LGAREC, La Carlota City, Negros Occidental Location

Completion Period : 90 Calendar Days

ltem	Work Deparintion	041	Linia	Drice	Direc	Cost	Total		Indirect Cost		Total	Total	Unit
No.	Work Description	Qty.	Unit	Price	Materials	Labor	Direct Cost	ОСМ	Contractor's Profit	VAT	Indirect Cost	Amount	Cost
1	2	3	4	5	6	7	8	9	10	11	12	13	14
	_				(5X3)	(40% of 6)	(6+7)	(10% of 8)	(10% of 8)	(7% of 8)	(9+10+11)	(8+12)	(13/3)
A.	Mobilization and Demobilization	1.00	lot		(0110)	(10,100.0)	(311)	(10)0000	(1070010)	(1,70,01,0)	(0.1011)	(4112)	(10,0)
	Sub-Total					-	-	-	-	-	-	-	-
В.	Removal/Demolition/Clearing Works	1.00	lot										
	Clearing and Grubbing	1.00	lot										
	Pull-out/removal of Post and cyclone wires, roofs and frames	1.00	lot										
	Curing and clean-up/disposal of garbages	1.00	lot										
	Sub-Total Sub-Total					-	-	-	-	-	-	-	-
C.	Excavation and Backfilling Works	1.00	lot										
	Excavation and Backfilling	1.00											
	Filling Materials		cu.m.										
	Plate/roller compactor rental with operator		days										
	Sub-Total	2.00	-9-		_	_	_	_	_	_	_	_	_
	Concrete and Masonry Works including reinforcement and												
D.	plastering(Smooth Finish)	1.000	lot		1						1		
	4" CHB	2,095.00			1						1		
	10mm Ø X 6m DSB	244.00			1						1		
	12mm Ø X 6m DSB		length		1			1			1		
	16mm Ø X 6m DSB		length		1			1			1		
	Portland Cement												
		230.00											
	Washed Sand	20.00											
	Gravel	25.00											
	Masonry Paint, off-white	10.00											
	Paint roller with pan, 10"	1.00											
	Paint Brush, 4"	2.00											
	2" X 2" X 8' Rough Lumber	50.00											
	4' X 8' X 1/4"thk. Ordinary Plywood	10.00											
	Assorted CWNails	3.00	kgs.										
	Sub-Total Sub-Total				-	-	-	-	-	-	-	-	
E.	Roof Framing and Roofing Works	1.000											
	C-Purlins, Guage #14, 2" x 6" x 6m		length		1						1		
	C-Purlins, Guage #14, 2" x 4" x 6m		length		1						1		
	Long Span, High rib roofing, 0.4mm thick, pre-painted	140.00			1			1			1		
	Ridge Roll, 0.4mm thick x 18" x8', pre-painted	7.00			1			1			1		
	Fascia Moulding, G.I. Sheet, 0.4mm thick, 0.3m x 2.44m	21.00			1						1		
	Metal Screw, 2 1/2"	950.00			1			1			1		
	12mm Ø X 6m DSB		length		1						1		
	Flat Bar, 3mm x 1" x 6m		length		1						1		
	Metal Primer	6.00			1						1		
	Enamel Paint	6.00			1			1			1		
	Baby roller with pan	1.00			1			1			1		
	Paint Brush, 4"	3.00	pcs.		<u> </u>			<u> </u>	<u> </u>		<u> </u>		
	Paint Brush, 2"	2.00	pcs.										
	Welding Rod	10.00	kgs.		1						1		
	Cutting Disc, 14"	5.00			1						1		
	Cutting Disc, 4"	2.00			I		]	I			1		
	#16 G.I. Tie wire	5.00			1						1		
	2" X 2" X 8' Rough Lumber	100.00			1			1			1		
	Assorted CWNails	3.00			1						1		
_	Sub-Total	2.20	J-		_	-	_	_	_	-	_	_	

	A !!! . !!! .		h .				i		1		1	1	1
	Ceiling Works	1.000						I	1	I			1
	Ficemboard Cement, 1/4" x 4' x 8'		shts.					1		1			
	Metal Furring, 25mm x 50mm x 0.40m thick x 5m		length										
	Metal Screw, 1 1/2"	1.00											
	Metal Screw, 1/2"	1.00											
	Blind Rivets	1.00											
	Latex Paint, flat white	2.00											
	Skimcoat	2.00											
	Roller with Pan, 12"	1.00											
	Paint brush, 4"	1.00	pcs										
	Sub-Total			-	-	-	-	-	-	-	-	-	/lot
G.	Doors and Windows	1.000	l .										
1	G.I. Pipe, 1 1/2"Ø, Sch. 40, 6m	12.00	length										
1	G.I. Pipe, 2"Ø, Sch. 40, 6m	9.00	length										
1	10mm Ø X 6m DSB	22.00	length										
	Cyclone Wire, 6ft x 7m	6.00						I	1	I			1
	Angle Bar,4mmx 1.5" x 1.5" x 6m		length					1		1			
i '	Jalousie Window with frame, 1.1m X 1.5m	1.00						1		1			
i '	Jalousie Window with frame, 1.1m X 1m	1.00						1		1			
	Steel Roller (sliding gate)	8.00						1		1			
	Metal Primer	4.00						I	1	I			
	Enamel Paint	4.00						1		1			
	Baby roller with pan	1.00						1		1			
	Paint Brush, 2"	2.00						I	1	I			
	Welding Rod	5.00						1		1			
	Cutting Disc, 14"	3.00						1		1			
	Cutting Disc, 4"	2.00						1		1			
	Flush Door, 1m x 2m, including door jams and accessories	2.00						1		1			
	Decorative Blocks, Louver design, 10"x12"	30.00						I	1	I			
	Sub-Total	20.00		_	_	-	_	_	_	_	_	_	/lot
Н.	Electrical Works	1.000	lot										1
	THW Wire, 3.5mm2	1.50						1		1			
	THW Wire, 5.5mm2	14.00						1		1			
	Ceiling Downlight, square, 6", LED, 12w	4.00						1		1			
	LED Bulb and socket set, 12W	8.00						1		1			
	Convenience Outlet, 2-gang, universal, 250V, 10Amp	3.00						1		1			
	Panel Board, metal, 4 branches, plug-in	1.00						1		1			
	Circuit Breaker, 60 Amps, 250V, plug-in	1.00						1		1			
	Circuit Breaker, 20 Amps, 250V, plug-in	2.00						1		1			
	Service Entrance Cap 3/4" Ø	1.00						1		1			
	Service Entrance Cap adoptor 3/4" ø	1.00						I	1	I			
	PVC Pipe, 3/4" ø	2.00						1		1			
	Switch, 2-Gang	3.00						I	1	I			
	Flexible Hose, 1/2" Ø	1.00						1		1			
		12.00						<b>-</b>		-		<b> </b>	-
	Junction box							1		1			
	Utility Box	6.00						I	1	I			
	Electrical Tape, Big	2.00						1		1			
	PVC Pipe, 1/2"Ø, Orange	20.00						1		1			
	PVC Long Elbow, 1/2" Ø	15.00	pcs									<u> </u>	1
	Sub-Total			-	-	-	-	-	-	-	-	-	/lot
	TOTAL			-	-	-	-	-	-	-	-	-	/lot
											1	1	

# Lot D. Repair of Two (2) units Screen House

Project Title : REPAIR OF TWO (2) UNITS SCREENHOUSE

ABC : Php 800,000.00

Location : LGAREC, La Carlota City, Negros Occidental

Completion Period : 90 Calendar Days

Item/Description	Qty.	Unit	Unit Cost	Amount
A. Mobilization and Demobilization	1.00	lot	-	-
B. Clearing, polycarbonate roofing removal, screen wall/sidings and fittings removal and other demolition	1.00	lot	-	-
C. Sidings/walls, Screen Framing and Doors	1.00	lot	-	-
D. Painting Works	1.00	lot	-	-
E. Concrete Works (Concrete Capping/Roughing/Plastering on concrete pedestals)	1.00	lot	-	-
F. Installation of Automated Screen House Micro- Irrigation System (Mister/Sprinkler System)	1.00	lot	-	-
GRAND TOTAL COST OF PROJECT		Р		-
SAY, ABC		Р		

Project Title : REPAIR OF TWO (2) UNITS SCREENHOUSE ABC : Php 800,000.00 Location : LGAREC, La Carlota City, Negros Occidental Completion Period : 90 Calendar Days

ltem	Warls Decemention	04.	1114	Data	Direc	t Cost	Total		Indirect Cost		Total	Total	Unit	
No.	Work Description	Qty.	Unit	Rate	Materials	Labor	Direct Cost	ОСМ	Contractor's Profit	VAT	Indirect Cost	Amount	Cost	
1	2	3	4	5	6	7	8	9	10	11	12	13	14	1
					(5X3)	(40% of 6)	(6+7)	(10% of 8)	(10% of 8)	(7% of 8)	(9+10+11)	(8+12)	(13/3)	-
A.	Mobilization and Demobilization	1.00	lot		` ´	,	` ′	` ′	,	` ′	, í	` '	` ′	1
	Sub-Total					-	-	-	-	-	-		-	/1
В.	Clearing, screen wall/sidings and fittings removal and other	1.00	lot											1
	demolition works	1.00	lot											
	Sub-Total					-	-	-	-	-	-	-	-	/1
C.	Coverings/sidings/walls, Screen Framing and Doors	1.000	lot											
	Superfine Mesh Net 24 X 24 X 3.6m X 100m	6.00	roll											
	Aluminum Screen Frame Bar, 1/2" x 6m, double canal	327.00	lengths											
	Welded mesh wire, 4" x 4", 1.22M x 2.4M	68.00	pcs											
	Welding Rod	6.00	kg											
	Cutting Disc, 4"	3.00			1			1						
	Door Locks(Deadbolts), complete with accessories	5.00	set		1			1						
	Blind Revits	15.00			1			1						
	Lumber, 2"x2"X8'	60.00	lengths											
	Assorted Common Nails	2.00	kg											
	Sub-Total				-	-	-	-	-	-	-	-	-	/
D.	Painting Works	1.000	lot											٦
	Brushing, cleaning, and rust removal on metal frames and supports	1.000	lot											
	Metal Primer	6.00	gals											
	Enamel Paint, Aluminum	6.00	gals											
	Paint Thinner	2.00	gals											
	Pain Brush, 2"	6.00	pcs											
	Steel Brush	6.00	pcs											
	Sub-Total				-	-	-	-	-	-	-	-	-	/
E.	Concrete Works (Concrete Capping/Roughing/Plastering on	4 000	1-4											٦
	concrete pedestals)	1.000	lot											
	Chipping, cleaning broken concrete pedestals	1.00	lot											
	Portland Cement	5.00												
	Fined Sand		cu.m.											
	Sub-Total				-	-	-	-	-	-	-	_	-	/1
_	Installation of Automated Screen House Micro-Irrigation		_											1
F.	System (Mister/Sprinkler System)	1.000	lot											
	Automated Irrigation sprinklers/misters; complete set of single													
	phase electric water pump(1.5Hp), pressure tank(atleast 100 li													
	capacity, stainless steel, 125 psi or higher working pressure),													
	automation controller/timer (4 stations, wifi compatible, outdoor,													
	heavy duty), solenoid control valve-4 units(24V, AC,1" manual													
	flow), air pressure release valve, filter(130 micron, 4cu.m. per	1.00	set											
	hour capacity or higher), micro-sprinklers/misters (20pcs, 80 LpH	1.00	501											
	or higher x 3m WD @ 2bars), adopters, HDPE/PE pipe main 1"ø				I			I	1					1
	and distribution lines 1/2"ø, suspended stands, coupling, tee,				1			1						
	elbow, reducers and all other fittings and supports. All materials,				1			1						
	parts and accessories must be of high quality.							1						1
	Sub-Total				-	-	-	-	-	-	-	-	-	-
	TOTAL ESTIMATED PROJECT CO	ет			-	-	-	-	-		-	-	-	-1

# Section IX. Checklist of Technical and Financial Documents

## **Notes on the Checklist of Technical and Financial Documents**

The prescribed documents in the checklist are mandatory to be submitted in the Bid, but shall be subject to the following:

- a. GPPB Resolution No. 09-2020 on the efficient procurement measures during a State of Calamity or other similar issuances that shall allow the use of alternate documents in lieu of the mandated requirements; or
- b. any subsequent GPPB issuances adjusting the documentary requirements after the effectivity of the adoption of the PBDs.

The BAC shall be checking the submitted documents of each Bidder against this checklist to ascertain if they are all present, using a non-discretionary "pass/fail" criterion pursuant to Section 30 of the 2016 revised IRR of RA No. 9184.

## **Checklist of Technical and Financial Documents**

## I. TECHNICAL COMPONENT ENVELOPE

#### Class "A" Documents

<u>Leg</u> □	(a)	cuments Valid PhilGEPS Registration Certificate (Platinum Membership) (all pages) in accordance with Section 8.5.2 of the IRR;
<u>Teo</u>	(b) S	I Documents Statement of the prospective bidder of all its ongoing government and private ontracts, including contracts awarded but not yet started, if any, whether similar or not similar in nature and complexity to the contract to be bid; and
	(c)	Statement of the bidder's Single Largest Completed Contract (SLCC) similar to the contract to be bid, except under conditions provided under the rules; <a href="mailto:and">and</a>
	(d)	Special PCAB License in case of Joint Ventures <b>and</b> registration for the type and cost of the contract to be bid; <b>and</b>
	(e)	Original copy of Bid Security. If in the form of a Surety Bond, submit also a certification issued by the Insurance Commission <u>or</u> original copy of Notarized Bid Securing Declaration; <u>and</u>
	(f)	<ul> <li>Project Requirements, which shall include the following:</li> <li>a. Organizational chart for the contract to be bid;</li> <li>b. List of contractor's key personnel (e.g., Project Manager, Project Engineers, Materials Engineers, and Foremen), to be assigned to the contract to be bid, with their complete qualification and experience data;</li> </ul>
		c. List of contractor's major equipment units, which are owned, leased, and/or under purchase agreements, supported by proof of ownership or certification of availability of equipment from the equipment lessor/vendor for the duration of the project, as the case may be; and
	(g)	Original duly signed Omnibus Sworn Statement (OSS) <u>and</u> if applicable, Original Notarized Secretary's Certificate in case of a corporation, partnership, or cooperative; or Original Special Power of Attorney of all members of the joint venture giving full power and authority to its officer to sign the OSS and do acts to represent the Bidder.
<u>Fin</u>		<u>l Documents</u>
Ц	(h)	The prospective bidder's computation of Net Financial Contracting Capacity (NFCC) and to include the latest Audited Financial Statements

## Class "B" Documents

		(i)	If applicable, duly signed joint venture agreement (JVA) in accordance with RA No. 4566 and its IRR in case the joint venture is already in existence or duly notarized statements from all the potential joint venture partners stating that they will enter into and abide by the provisions of the JVA in the instance that the bid is successful.
II.	FIN	ANC]	IAL COMPONENT ENVELOPE
		(j)	Original of duly signed and accomplished Financial Bid Form; and
	<u>Oth</u>	er doo	cumentary requirements under RA No. 9184
		(k)	Original of duly signed Bid Prices in the Bill of Quantities; and
		(1)	Duly accomplished Detailed Estimates Form, including a summary shee
			indicating the unit prices of construction materials, labor rates, and equipmen
			rentals used in coming up with the Bid; and
		(m)	Cash Flow by Quarter.

